# **KOGI STATE GOVERNMENT OF NIGERIA**



# AUDITED FINANCIAL STATEMENTS FOR

# THE YEAR ENDED 31 DECEMBER 2019





Newly Completed Kogi Confluence Rice Mill, Ejiba, Yagba West LGA



Interior View of the Newly Completed Kogi Confluence Rice Mill, Ejiba, Yagba West LGA

#### **Table of Content** Page Forward by the Honourable Comissioner for Finance, Budget & Planning 1 Report of the State Accountant General 3 Report of the State Auditor General 6 Statement of Financial Performance 7 Statement of Financial Position 8 Statement of Net Assets/Change in Equity 9 Statement of Cashflow 10 Statement of Comparison of Budget & Actual 11 Reconciliation of Net Surplus/Deficit To Net Cash flow from Operating Activities 12 General Information on the Reporting Entity a) Legal Basis and Accounting Framework 13 b) Basis of Preparation 14 c) Basis of measurement 15 d) Presentation Currency 16 e) Going Concern 16 **Accounting Principles** 16 g) Accounting Period 17 h) Summary of Significant Accounting Policies 17 - 36 Notes to the Financial Statements 37 - 67 Highlight of Budget Performance 68 - 76 Four Years Financial Summary of Revenue & Expenditures 77



# MINISTRY OF FINANCE, BUDGET AND ECONOMIC PLANNING

Kogi State Government of Nigeria Financial Statements for the Year Ended 31 December 2019 Forward by The Honorable Commissioner of Finance, Budget & Economic Planning

Modern Public financial management demands the Government to fully disclose and reporting of the application of the available resources in line with desire of His Excellency, the Executive Governor of the State to entrenched transparency and accountability to the people. Kogi State Government have been diligent in timely release of quality information to stakeholders with a view to advancing governance and inclusion. The adoption of the International Public Sector Accounting Standard (IPSAS), using Accrual basis has helped in a great measure in achieving set goals.

Since the inauguration of this administration in 2016, the State Government has made a deliberate policy to invest more in physical infrastructure to improve quality of lives of the Citizens in sustainable manner and less on establishment costs and overheads. This has led to the prioritization of long-term investments that has now brightened the future of the State.

It is important to emphasize that significant amount of cost that are otherwise classified as recurrent expenditures are in fact investments in social infrastructure and with long term implications on the well-being of citizens, These includes School Feeding Programme and free medical outreach among others.

Following the adoption of IPSA Accrual basis by Kogi State Government in the year 2016, we have increasingly improved in content and quality of information in the financial statements with each year serving as improvement for the next.

It is my hope that stakeholders, users, including development partners, would find the Financial Statements for the year ended 31 December 2019 valuable in significant areas of their information requirements.

Asiwaju Idris Ashiru, FCA

Honourable Commissioner of Finance, Budget & Economic Planning

Address: Kogi State Secretariat Complex, Phase II, P.M.B 1080, Lokoja, Kogi State



Remodeled Presidential Lodge, Government House, Lokoja



Newly Renovated Glass House, Government House, Lokoja



# KOGI STATE GOVERNMENT OF NIGERIA

OFFICE OF THE ACCOUNTANT GENERAL

Report of the Accountant General On the Financial Statements of Kogi State For the Year Ended 31 December 2019

Responsibility For the Financial Statements

The Financial Statements for the Year Ended 31 December 2019 have been prepared in accordance with the International Public Sector Accounting Standards (IPSAS) as issued by the International Public Sector Accounting Standard Board (IPSASB) and other guidelines issued by the Financial Reporting Council of Nigeria (FRCN).

As the Accountant General, I have the responsibility over general supervision of accounts and the preparation of Financial Statements that is compliant with Accounting Standards.

In fulfilling this responsibility, I ensure that proper accounting records are maintained; applicable International Public Sector Accounting Standards are applied; judgements and estimates made are reasonable and prudent; and internal control procedures are instituted to provide reasonable assurances that financial transactions are validly recorded and resources are safeguarded.

Efforts were made to ensure that these Financial Statements reflect the true and fair view of the Financial Position of Kogi State Government as at 31 December 2019 and its operations for the year ended on that date.

I accept responsibility for the integrity of these Financial Statements and the information contained therein.

Alhaji Momoh Jibrin (CNA) Accountant General, Kogi State

30 April 2020

Treasury Headquarters, P.M.B 1020, Lokoja, Kogi State Tel: 058-220580



Remodeled Governor's Office, Government House, Lokoja



Newly Built Graphic Newspaper House, Lokoja



**Aerial View of the Remodeled Government House** 



#### OFFICE OF THE STATE AUDITOR GENERAL

KOGI STATE GOVERNMENT OF NIGERIA

Our Ref:

Report of the Auditor General On the Financial Statements of the Government of Kogi State For the Year Ended 31 December 2019

In accordance with Section 125, sub-section 5 of the Constitution of the Federal Republic of Nigeria, 1999 as amended, I have audited the Accounts and Financial Statements of Kogi State Government of Nigeria, for the year ended 31 December 2019, which has been prepared in accordance with the requirements of the International Public Sector Accounting Standards, IPSAS and other relevant Laws, rules and regulations.

Auditor General's Responsibility

The responsibility of the Auditor General is to express an opinion on the financial statements, based on the audit conducted in accordance with the auditing standards as specified in Kogi State Audit Law, 2019, and in accordance with the requirement of the International Standards on Auditing.

**Basis of Opinion** 

We carried out the audit in line with the requirements of the International Standards on Auditing (ISA) issued by the International Federation of Accountants (IFAC) through the International Auditing and Assurance Standards Board (IAASB), and also in consonant with the advisories issued by International Organization of Supreme Audit Institutions (INTOSAI). The audit was planned and performed and all information and explanations considered necessary to provide reasonable assurance was obtained and ensured that the financial statements are free from material misstatements

Opinion

In my opinion, the financial statements of Kogi State Government of Nigeria for the year ended 31 December 2019, show a true and fair view of the state of affairs, the cash flow and the financial position as at that date.

Military

Yakubu. Y. Okala FCA, MBA, R.Se. FRC/2018/ICAN/00000017735 Auditor General, Kogi State Lokoja, Nigeria 15 May 2020

Private Mail Bag 1055, Lokoja Kogi State.

# Financial Statements for the Year Ended 31 December 2019

## **Statement of Financial Performance**

	Notes	Year Ended 31 December 2019	Year Ended 31 December 2018
REVENUE	110103	1001 211000 02 0000111001 2020	1001 211000 02 9000111001 2020
Government Share of FAAC (Statutory Revenue)	9	48,741,034,875	63,022,947,449
Government Share of VAT	10	12,086,864,902	11,259,138,718
Tax Revenue	11	10,993,913,198	6,942,732,056
Non-Tax Revenue	12	6,205,293,207	4,520,456,754
Aid and Grants	13	2,977,389,612	36,691,242
Interest Earned	14	-	143,952,448
TOTAL REVENUE		81,004,495,794	85,925,918,667
EXPENDITURES			
Salaries & Wages	15	33,740,343,885	25,037,072,557
Social Benefits	16	25,607,295,090	5,436,782,295
Overhead Cost	17	29,826,174,501	25,045,082,830
Depreciation Charges	23	5,563,868,631	1,711,364,363
Impairment (Loss) on Investment	22	38,061,616	-
TOTAL EXPENDITURES		94,775,743,724	57,230,302,045
Surplus/(Deficit) from Operating Activities for the Period		(13,771,247,930)	28,695,616,622
Public Debt Charges	18	5,464,735,018	520,527,174
Total Non-Operating Revenue/(Expenses)		(19,235,982,948)	28,175,089,447
Surplus/(Deficit) from Ordinary Activities		(19,235,982,948)	28,175,089,447
Net Surplus/ (Deficit) for the Period		(19,235,982,948)	28,175,089,447



Alhaji Momoh Jibrin (CNA)

Accountant General of Kogi State

#### Financial Statements for the Year Ended 31 December 2019

#### **Statement of Financial Position**

ACCETC	Notes	Yea Ended 31 D	ecember 2019	Year Ended 31 December 2018		
ASSETS						
Current Assets						
Cash and Cash Equivalents	19	32,456,282,771		16,497,916,896		
Prepayment	20	146,045,363		-		
Total Current Assets			32,602,328,134		16,497,916,896	
Non-Current Assets						
Long Term Loans	21	2,000,000,000		2,000,000,000		
Investments	22	701,160,055		739,221,672		
Property, Plant & Equipment	23	811,806,839,290		71,731,354,397		
Intangible Assets	24	-		1,250,152,712		
Total Non-Current Assets			814,507,999,346		75,720,728,780	
Total Assets			847,110,327,479		92,218,645,676	
LIABILITIES						
Current Liabilities						
Short Term Loans & Debts	25	14,238,938,615		3,637,267,022		
Unremitted Deductions	26	-		757,844,636		
Payables	27	836,029,274		57,491,982,079		
Total Current Liabilities			15,074,967,889		61,887,093,737	
Non-Current Liabilities						
Long Term Borrowings	28	74,982,095,182		51,788,187,502		
Total Non-Current Liabilities			74,982,095,182		51,788,187,502	
Total Liabilities			90,057,063,071		113,675,281,238	
Net Assets			757,053,264,408		(21,456,635,562)	
NET ASSETS/EQUITY	1 1	<u> </u>		T		
Reserves	29	776,289,247,356		(38,229,220,168)		
Accumulated Surpluses/(Deficits)		(19,235,982,948)		16,772,584,606		
Total Net Assets/Equity			757,053,264,408		(21,456,635,562)	

Alhaji Momoh Jibrin (CNA)

Accountant General of Kogi State

# Financial Statements for the Year Ended 31 December 2019

# Statement of Change in Assets/Equity

Description	Reserves	Accumulated Surpluses/(Deficits)	Total
Closing Balance 31 December 2018	(38,229,220,168)	16,772,584,606	(21,456,635,562)
Credit Transactions	-	-	-
Debit Transactions	-	-	-
Net Surplus/Deficit	-		
Opening Balance as at 01 January 2019	-	-	-
Credit Transactions	-	-	-
Debit Transactions	-	-	-
Net Surplus/(Deficit)	-	(19,235,982,948)	(19,235,982,948)
Reserves (Note 29)	776,289,247,356		776,289,247,356
Closing Balance as at 31 December 2019	776,289,247,356	(19,235,982,948)	757,053,264,408



Alhaji Momoh Jibrin (CNA)

Accountant General of Kogi State

#### Financial Statements for the Year Ended 31 December 2019

#### **Statement of Cashflow**

Description	Notes	Year Ended 31	Year Ended 31	
Description	Notes	December 2019	December 2018	
CASH FLOWS FROM OPERATING ACTIVITIES				
Inflows				
Government Share of FAAC (Statutory Revenue)	9	48,741,034,875	56,039,644,058	
Government Share of VAT	10	12,086,864,902	11,259,138,718	
Tax Revenue	11	10,993,913,198	6,942,732,056	
Non-Tax Revenue	12	6,205,293,207	4,520,456,754	
Aid and Grants	13	2,977,389,612	36,691,242	
Interest Earned	14	-	143,952,448	
Total Inflow From Operating Activities		81,004,495,794	78,942,615,276	
Less Outflows:				
Salaries & Wages	15	33,740,343,885	28,055,662,630	
Social Benefits	16	25,607,295,090	5,436,782,295	
Overhead Cost(s)	17	29,826,174,501	25,045,082,830	
Transfer to other Government Entities		-	3,512,151,710.7	
Finance Cost	18	5,464,735,018	543,070,327	
Finance Cost				
Total Outflow From Operating Activities		94,638,548,494	62,592,749,792	
Net Cash Flow From Operating Activities		(13,634,052,700)	16,349,865,484	
CASH FLOWS FROM INVESTING ACTIVITIES				
LESSS OUTFLOW:				
Purchase/Construction/Rehabilitation of PPE	23	(28,589,764,955)	(16,169,140,400.33)	
Purchase/ Construction of Investment Property		-	-	
Purchase of Intangible Assets		-	(330,478,150.00)	
Acquisition of Investments		-	-	
Net Cash Flow From Investing Activities		(28,589,764,955)	(16,499,618,550.33)	
CASH FLOWS FROM FINANCING ACTIVITIES				
Repayment of Borrowings - Short Term Loan	25	10,601,671,594	-	
Proceeds from Borrowings - Long Term Loan	28	23,193,907,681	6,000,000,000	
Repayment of Borrowings	9 a	(7,460,044,997)	(3,025,608,689)	
Net Cash Flow From Financing Activities		26,335,534,277	2,974,391,311	
Net Cash Flow From All Activities		(15,888,283,378)	2,824,638,244	
Prior Years'Adjustments		31,846,649,253	-	
Open Cash Balance		16,497,916,896	13,673,278,652	
Closing Cash Balance		32,456,282,771	16,497,916,896	

Note: The prior years' adjustments arose as a result of the correction of certain errors that occurred in the previous years

Alhaji Momoh Jibrin (CNA)

Accountant General of Kogi State

#### Kogi State Government of Nigeria Financial Statements for the Year Ended 31 December 2019 Statement of Comparison of Budget and Actual Actual for the Year Ended Difference Between **Budget** Notes 31 December 2019 **Budget & Actual** RECURRENT REVENUE Original Final Supplementary Government Share of FAAC (Statutory Revenue) 9 60,972,262,719 60,972,262,719 45,509,546,427 (15,462,716,292) 9 2,243,973,366 2,243,973,366 (2,243,973,366) Excess Crude 9 700.000.000 700.000.000 Budget Augmentation/Budget Support Facility 1,000,000,000 1,000,000,000 Exchange Difference 9 76,055,943 (923,944,057) Refund from Federal Government 9 130,893,199 130,893,199 667,754,048 536,860,849 Non-oil Revenue 9 2,000,000,000 2,000,000,000 624,913,392 (1,375,086,608) FOREX Equalization 9 200,698,829 200,698,829 1,099,505,954 898,807,125 9 120,698,820 120,698,820 63,259,112 (57,439,708) Excess Bank Charge Government Share of VAT 10 17,500,000,000 17,500,000,000 12,086,864,902 (5,413,135,098) (2,990,152,936) Tax Revenue 11 13,984,066,134 13,984,066,134 10,993,913,198 Non-Tax Revenue 12 6.188.674.599 6.188.674.599 6.205.293.207 16.618.608 TOTAL RECURRENT REVENUE 104.341.267.666 104,341,267,666 78.027.106.182 (26.314.161.484) CAPITAL RECEIPT Special Grants /Donations to State Government 13 6,710,000,000 6,710,000,000 2,977,389,612 (3,732,610,388) State Fiscal Transparancy, Accountability & 1.000.000.000 1.000.000.000 (1,000,000,000) Sustainability (SFTAS) Programme for results 4,084,774,844 4,084,774,844 6.892.917.008 2.808.142.164 **CBN Budget Support Facility** 28 Commercial Bank Facilities (Term Loan, Bridging 25 2.036.018.461 2.036.018.461 10.601.671.594 8.565.653.133 Facilities & Overdraft) Infrastructure Development Debt Financing/ Donor 3.563,981,539 10,000,000,000 6,436,018,461 (10,000,000,000) Agencies Commercial Agricultural Credit Scheme (CACS) - Agri 1,450,604,998 1,450,604,998 28 Integrated Services Africa Limited External Borrowing From World Bank to finance Staple 5,000,000,000 10,000,000,000 5,000,000,000 (10,000,000,000) Crops Processing Zone Project at Alape 28 20,000,000,000 19,647,187,206 (352,812,794) 20,000,000,000 **Bailout Facility to States** TOTAL CAPITAL RECEIPT 42.394.774.844 11.436.018.461 53.830.793.305 41.569.770.417 (12.261.022.888) TOTAL REVENUE 146,736,042,510 11,436,018,461 158,172,060,971 119,596,876,599 (38,575,184,372) RECURRENT EXPENDITURES Salaries & Wages 15 36,194,975,569 2,549,196,101 38,744,171,670 33,740,343,885 5,003,827,785 3,733,039,202 6,196,518,268 9,929,557,470 Social Benefits 16 25,607,295,090 (15,677,737,620) 17 31,698,436,321 5,762,618,541 37,461,054,862 Overhead Cost 29,826,174,501 7,634,880,361 18 (5,464,735,018) Public Debt Charges 5,464,735,018 22 Impairment (Loss) on Investment 38,061,616 (38,061,616) TOTAL RECURRENT EXPENDITURES 71.626.451.092 14.508.332.910 86.134.784.002 94.676.610.110 (8.541.826.108) CAPITAL EXPENDITURE Property, Plant & Equipment (PPE) 23 75,109,591,418 (3,072,314,449) 72,037,276,969 28,589,764,955 43,447,512,014 TOTAL CAPITAL EXPENDITURE 75,109,591,418 (3,072,314,449) 72,037,276,969 28,589,764,955 43,447,512,014 TOTAL EXPENDITURE 146,736,042,510 123,266,375,065 34,905,685,906 11,436,018,461 158,172,060,971

Alhaji Momoh Jibrin (CNA) Accountant General of Kogi State Kogi State

#### Financial Statements for the Year Ended 31 December 2019

#### Reconciliation of Net Surplus/Deficit To Net Cash flow from Operating Activities

Notes	Year Ended 31 December 2019
	(19,235,982,948)
	(-0)-00,00-,01-,01-,01-,01-,01-,01-,01-,01-,
23	5,563,868,631
22	38,061,616
	(13,634,052,700)
25	10,601,671,593.56
28	23,193,907,681.00
9 a	(7,460,044,997.42)
	26,335,534,277.14
<u> </u>	
22	/20 500 764 055
25	(28,589,764,955
+	(28,589,764,955)
<b>⊣</b> ⊦	(15,888,283,378
<b>ᆜ</b> ┡	31,846,649,253
<b>ᆜ</b>	16,497,916,896
	32,456,282,773
	23 22 25 28

Note: The prior years' adjustments arose as a result of the correction of certain errors that occurred in the previous years

#### 1. Introduction

In compliance with Section 101 of the Financial Regulation as well as Provision of the Finance (Control and Management) Act 1958, now CAP F.26 LFN 2004, I have the honour and privilege to present the report on the accounts of the Kogi State Governments of Nigeria for the financial year ended 31 December 2019, together with the notes thereon. The preparations have been made to comply with the provisions of International Public Sector Accounting Standards (IPSAS) Accrual Basis of Accounting.

#### 2. Legal Basis and Accounting Framework

These Financial Statements have been prepared in accordance with the provisions of the Finance (Control and Management) Act 1958 now CAP F26 LFN 2004 as well as the National Treasury Circular TRY/A5 & **B5/2016.OAGF/CAD/26/V.III/7**. The Statements comply with the provisions of International Public Sector Accounting Standards (IPSAS) Accrual Basis, issued by the International Public Sector Accounting Standard Board (IPSASB) for the three tiers of government in Nigeria.

In accordance with the provisions of Finance (Control and Management) Act, 1958 and Section 101 of Financial Instruction (FI), the Accountant-General is responsible for the preparation of Financial Statements. The Accountant-General is the Chief Accounting Officer for the receipts and payments of Government of Kogi State. He is responsible for the general supervision of accounting activities in all Ministries and Departments within the State and for compilation of the Annual Financial Statements of Accounts and of such other Statements of Accounts as may be required by law.

In discharging this statutory responsibilities, he;

- a) Ensures that all Ministries, Departments and Agencies keep proper books and records which disclose with reasonable assurance and accuracy of the financial position of the State.
- b) Takes such steps as are reasonably open to him to safeguard the assets of the State and to prevent and detect fraud and irregularities
- c) Establishes and maintain an adequate system of internal control designed to provide reasonable assurance that the transactions recorded reflect the deployment of all financial resources by Government
- d) Ensures that in preparing the financial statements, he uses appropriate accounting policies consistently and supported by reasonable and prudent judgments and estimates and that all applicable accounting standards have been followed.

# 3. Basis of Preparation

# a) Statement of Compliance

In line with the recommendation of FAAC, for the adoption of IPSAS-Accrual Accounting for all Public Sector Entities (PSE) in Nigeria with effect from 01 January 2016, the Kogi State Governments transits from the IPSAS Cash-Basis of accounting to Accrual Basis of accounting as first time adopter in 2016, and subsequently maintains such.

The Adoption of Accrual Basis of accounting helps in the assessment of financial performance as the financial statements reflect all expenses whether paid or not and all income whether received or not, together with the comprehensive information on the financial position (i.e. assets and liabilities) and the Changes in Net Equity of the State Government. To this end, a Standardized Chart of Account (COA) along-side a set of General Purpose Financial Statements (GPFS) was domesticated and adopted.

#### b) Basis of measurement

The General Purpose Financial Statements (GPFS) are prepared under the Historical cost convention and in accordance with the International Public Sector Accounting Standards (IPSAS) Accrual Basis and other applicable Standards as defined by the Fiscal Responsibility Commission (FRC), the Financial Reporting Council of Nigeria (FRCN) and with the provisions of the Constitution of the Federal Republic of Nigeria 1999 as amended, the Finance Control and Management Act (1958) now CAP F.26 LFN 2004 and in agreement with the Standardized Reporting Format approved by the Federation Account Allocation Committee (FAAC) of the Federal Republic of Nigeria in 2013.

In order to ensure effective and efficient utilization of the COA and the GPFS, Accounting Policies have been developed by the State Government as a set of Guidelines to direct the processes and procedures relating to financial reporting in the State Government financial statements.

Thus, in line with the Format, the 2019 Consolidated Financial Statements comprise of the following;-

- i. Consolidated Statement of Financial Performance,
- ii. Consolidated Statement of Cash-Flow Statement,
- iii. Consolidated Statement of Financial Position,
- iv. Consolidated Statement of Changes in Equity,
- v. Consolidated Statement of Comparison of Budget and Actual,
- vi. Notes to the Financial Statements
- vii. Accounting Policies and other explanatory statements or notes.

#### c) Presentation Currency

All amounts have been presented in the currency of the Nigeria Naira (N) which is the functional currency of Kogi State Government.

## d) Going Concern

The financial statements have been prepared on a Going Concern Basis.

# 4. Accounting Principles

The objectives of the financial statements are to provide information about the financial position, performance and cash flows of Kogi State Government that is useful to a wide range of users. Being a public sector entity, the objectives were developed specifically to provide information useful for decision making, and also to demonstrate the level of Kogi State Government's accountability for the resources entrusted to it.

The key considerations and accounting principles to be followed when preparing the financial statements are those laid out in Kogi State Government's Financial Regulations and Public Finance Management Law (2011) and those described in IPSAS1. This includes: fair presentation, accrual basis, going concern, consistency of presentation, aggregation, offsetting and comparative information.

Preparation of the financial statements in accordance with the above mentioned rules and principles requires management to make estimates that affect the reported amounts of certain items in the Statement of financial position and Statement of financial performance (economic outturn account), as well as the related disclosures.

# 5. Accounting Period

The Accounting year of the State Government Financial Statements (Fiscal year) is from 01 January to 31 December. Each accounting year is divided into 12 Calendar months (Periods) and is set up as such in the accounting system.

# **6.** Summary of Significant Accounting Policies

Kogi State Government has applied the following accounting policies in preparation of the financial statements for the year ended 31 December 2019. These policies have been consistently applied to all the years presented, unless otherwise stated.

#### 6.1 **Revenue**

Revenue includes only the gross inflow of economic benefits or service potential received or is receivable by the entity on its own account. Those amounts collected as an agent of the government or on behalf of third parties are not considered as revenue. Revenue is measured at the fair value of the consideration received or receivable.

#### a) Revenue from Non-exchange Transactions

These are transactions in which Kogi State Government receives value from, without directly giving appropriately equal value in exchange. This includes mainly direct and indirect taxes. In addition to taxes, Kogi State Government also receives payments from other parties, such as transfers, grants, fines and donations.

#### i) Taxes Receipts

Taxes are economic benefits or service potential compulsorily paid or payable to Kogi State Government, in accordance with laws and/or regulations, established to provide revenue to the Government. Taxes do not include fines or other penalties imposed for breach of the law. Kogi State Government recognizes revenue from taxes by reference to the earning of assessable income by the taxpayers. Taxes are measured at the fair value of the consideration received or receivable to Kogi State Inland Revenue Service. The tax rates and tax laws used to compute the amount are those that are enacted or substantively enacted, at the reporting date.

Kogi State Government taxes include: Pay-As-You-Earn, Tax on Contract, Withholding Tax, Entertainment Tax, Capital Gain Tax, Stamp Duties, Development Levy, Property Tax, Business Premises and other tax receipts.

#### ii) Levies, Fees and Fines

These are inflows of future economic benefits or service potentials from non-exchange transactions other than taxes. They are economic benefits or service potential received or receivable by Kogi State Government, as determined by Kogi State laws or by a court and other law enforcement bodies, as a consequence of the breach of laws or regulations and are recognized at the point when the levy is being imposed.

#### iii) Statutory Allocation

Statutory allocation is income from the revenue allocation system wherein funds are allocated to each federating unit from the Federation Account based on certain predetermined criteria. Statutory allocation is measured at fair value and recognized at point of receipt.

#### iv) Capital Receipts

These include grants and other capital receipts. Capital receipts are measured at fair value or when there is an enforceable claim to receive the asset if it is free from conditions. Capital receipts are recognized when it is probable that the economic benefits or service potential related to the asset will flow to Kogi State Government and can be measured reliably.

#### v) Other Revenue from Non-Exchange Transactions

These represent revenue from Lottery Board and recovered funds. Revenue from Lottery Board is received from lottery and bet operators in the State. This is recognized at the fair value of the consideration received or receivable.

#### b) Revenue From Exchange Transactions

These are transactions in which Kogi State Government receives consideration from, and directly gives approximately equal value in revenue from the sale of goods and services is recognized when the significant risk and rewards of ownership of the goods are transferred to the buyer. This is when the goods have been delivered and when the revenue can be measured reliably and it is probable that the economic benefits or service potential associated with the transaction will flow to Kogi State Government.

Revenue involving the provision of services is recognized by reference to the stage of completion of the transaction at the reporting date.

Revenue arising from the use by others of Kogi State Government's assets yielding rental income, interest, royalties and dividends or similar distributions, are recognized as they are earned in accordance with the substance of the relevant agreement. Revenue is recognized when the amount can be measured reliably, and it is probable that the economic benefits or service potential associated with the transaction will flow to Kogi State Government. Where the contract outcome cannot be measured reliably, revenue is recognized only to the extent that the expenses incurred are recoverable.

#### i) Revenue From Other Services

Revenue from other services include proceeds from Private Sector Developer's Programme, toll revenue, proceeds from hospital units and other miscellaneous revenue from exchange transactions. Kogi State Government recognizes revenue from rendering of services as it is earned, that is, as the services are provided. It is measured at the fair value of the consideration received or receivable.

#### ii) Investment Income

Investment income consists of dividend income. Dividend income or similar distributions are recognized when Kogi State Government's right to receive payment is established.

#### **6.2** Public Debt Charges

Interest cost is calculated using the Effective Interest Rate Method. The effective yield discounts estimated future cash receipts through the expected life of the financial asset to that asset's net carrying amount. The method applies this yield to the principal outstanding to determine interest income / cost for each period.

## 6.3 Cash and cash equivalent

Cash and cash equivalents as shown in the statement of financial position comprises cash-in-hand or bank, deposit held at call with financial institutions and other short-term, highly liquid investments with original maturities of three months or less that are readily convertible to known amounts of cash and which are subject to an insignificant risk of changes in value.

#### **6.4** Inventory

Inventories are stated at the lower of cost, current replacement cost and net realizable value. Net realizable value is the estimated selling price in the ordinary course of business, less any applicable completion and selling expenses. When inventories are held for distribution at no charge or for a nominal charge, they are measured at the lower of cost and current replacement cost. Current replacement cost is the cost that the Kogi State Government would incur to acquire the asset on the reporting date.

The cost of finished goods and work in progress is determined using the first-in, first-out (FIFO) method and comprises raw materials, direct labour, other direct costs and related production overheads (based on normal operating capacity), incurred in bringing inventory to its present location and condition but, excludes borrowing.

#### **6.5** Financial Instrument

A financial instrument is any contract that gives rise to both a financial asset of one entity and a financial liability or equity instrument of another entity.

Kogi State Government classifies its financial assets in the following categories: at fair value through surplus or deficit, held to maturity, loans and receivables, and available for sale. The classification depends on the purpose for which the financial assets were acquired.

Kogi State Government classifies its financial liabilities at fair value through surplus or deficit and at amortized cost. Classification of financial liabilities is based on the nature or characteristic of the instrument. The Office of the Accountant-General determines the classification of its financial assets and liabilities at initial recognition.

For the fourth Transitional Financial Statements for the year ended 31 December 2019, Kogi State Government has recognized financial liabilities measured at amortized cost.

These include local and foreign debts and investments.

#### a) Classification

# i) Financial Assets and Liabilities at Fair Value through Surplus or Deficit

Financial assets or liabilities at fair value through surplus or deficit are financial assets or liabilities held for trading. A financial asset or liability is classified in this category if: acquired principally for the purpose of selling or repurchasing in the short term; or on initial recognition, it is part of a portfolio of identified financial instruments that are managed together and for which there is evidence of a recent pattern of short-term profit taking. Assets in this category are classified as current assets if expected to be realized within twelve months; otherwise, they are classified as non-current assets.

#### ii) Loans and Receivables

Loans and receivables are non-derivative financial assets with fixed or determinable payments that are not quoted in an active market. They are included in current assets, except for maturities greater than twelve months after the end of the reporting period. These are classified as non-current assets. Kogi State Government's loans and receivables comprise 'receivables from exchange transactions', 'recoverable from non-exchange transactions', 'other receivables' and 'cash and cash equivalents' and are presented in the statement of financial position.

#### iii) Available-for-sale Investments

Available-for-sale financial assets are non-derivatives that are either designated in this category or not classified in any of the other categories. They are included in non-current assets unless the investment matures or Kogi State Government intends to dispose of it within 12 months of the end of the reporting period. Kogi State Government has recognized some of its quoted and unquoted investments as well as managed funds as available-for-sale Investment.

#### iv) Financial Liabilities at Amortized Cost

Financial Liabilities at amortized cost include Payables, Other Liabilities and Debts

#### b) Categories & Measurement

# i) Financial Asset or Financial Liability at Fair Value through Surplus or Deficit

Financial instruments in this category are measured at fair value on both initial recognition and subsequently. Transaction costs are expensed in the statement of financial performance. Surplus and deficit arising from changes in fair value are presented in the statement of financial performance within "other surplus and deficit (net)" in the period in which they arise. Non-derivative financial assets and liabilities at fair value through surplus or deficit are classified as current except for the portion expected to be realized or paid beyond twelve months of the reporting date, which are classified as long-term.

#### ii) Loan & Receivables

Loans and receivables are initially recognized at fair value less transaction costs. Subsequently, loans and receivables are measured at amortized cost using the effective interest method less a provision for impairment.

#### iii) Available for Sale Investments

Available-for-sale investments are recognized initially at fair value plus transaction costs and are subsequently carried at fair value. A gain or loss on an available-for-sale financial asset shall be recognized directly in net assets through the Statement of changes in net assets, except for impairment losses and foreign exchange gains and losses, until the financial asset is derecognized, at which time the cumulative gain or loss previously recognized in net assets shall be recognized in surplus or deficit. On the other hand, interest calculated using the effective interest method is recognized in surplus or deficit. Available-for-sale investments are classified as non-current asset, unless an investment matures within twelve months, or the Government expects to dispose of it within twelve months.

#### iv) Financial Liabilities at Amortized Cost

Financial liabilities measured at amortized cost are recognized initially at fair value, net of any transaction costs incurred, and subsequently at amortized cost using the effective interest method. These are classified as current liabilities if payment is due within twelve months. Otherwise, they are presented as non-current liabilities.

#### c) Recognition & De-recognition

Financial instruments are recognized when Kogi State Government becomes a party to the contractual provisions of the instrument. Planned future transactions, no matter how likely their occurrence may be, are not assets and liabilities because the entity has not become a party to a contract. Financial assets are derecognized when the rights to receive cash flows from the assets have expired or have been transferred and Kogi State Government has transferred substantially all risks and rewards of ownership. Financial liabilities are derecognized when the obligation under the liability is discharged, cancelled or expired.

#### d) Reclassification

Kogi State Government may choose to reclassify a non-derivative trading financial asset out of the held for trading category if the financial asset is no longer held for the purpose of selling it in the near term. Financial assets other than loans and receivables are permitted to be reclassified out of the held for trading category only in rare circumstances arising from a single event that is unusual and highly unlikely to recur in the near term. Reclassifications are made at fair value as of the reclassification date. Fair value becomes the new cost or amortized cost as applicable, and no reversals of fair value gains or losses recorded before reclassification date are subsequently made.

#### e) Offsetting Financial Instruments

Financial assets and liabilities are offset and the net amount reported in the statement of financial position when there is a legally enforceable right to offset the recognized amounts and there is an intention to settle on a net basis or realize the asset and settle the liability simultaneously. The legally enforceable right must not be contingent on future events and must be enforceable in the normal course of business.

#### f) Impairment of financial assets

Kogi State Government assesses at the end of each reporting period whether there is objective evidence that a financial asset or group of financial assets are impaired. A financial asset or a group of financial assets is impaired and impairment losses are incurred only if there is objective evidence of impairment as a result of one or more events that occurred after the initial recognition of the asset (a 'loss event') and that loss event (or events) has an impact on the estimated future cash flows of the financial asset or group of financial assets that can be reliably estimated.

Evidence of impairment may include indications that the debtors or a group of debtors is experiencing significant financial difficulty, default or delinquency in interest or principal payments, the probability that they will enter bankruptcy or other financial reorganization, and where observable data indicate that there is a measurable decrease in the estimated future cash flows, such as changes in arrears or economic conditions that correlate with defaults.

For loans and receivables category, the amount of the loss is measured as the difference between the asset's carrying amount and the present value of estimated future cash flows (excluding future credit losses that have not been incurred) discounted at the financial asset's original effective interest rate.

The carrying amount of the asset is reduced and the amount of the loss is recognized in the statement of financial performance. If a loan or held-to-maturity investment has a variable interest rate, the discount rate for measuring any impairment loss is the current effective interest rate determined under the contract.

As a practical expedient, Kogi State Government may measure impairment on the basis of an instrument's fair value using an observable market price. If, in a subsequent period, the amount of the impairment loss decreases and the decrease can be related objectively to an event occurring after the impairment was recognized (such as an improvement in the debtor's credit rating), the reversal of the previously recognized impairment loss is recognized in the statement of financial performance.

## g) Financial Instruments denominated in foreign currencies

These are financial instruments denominated in a currency other than the functional currency that results in the contractual right to collect, or contractual obligation to deliver cash in foreign currencies such as external loans where the amounts payable or receivable are denominated in a foreign currency.

Financial instruments denominated in a foreign currency are initially recognized in the functional currency, by applying to the foreign currency amount, the Spot Exchange Rate between the functional currency and the foreign currency at the date of the transaction. At each subsequent reporting date, these financial instruments are translated using the closing rate.

#### 6.6 Property, Plant & Equipment (PPE)

Kogi State Government performed an Asset Verification Exercise in order to determine the deemed cost of some PPE items as at the date of adoption of IPSAS. Recognition of PPE items will be on a class by class basis.

Property, Plant and Equipment are stated at historical cost less accumulated depreciation and impairment losses. Historical cost includes expenditure that is directly attributable to the acquisition or construction of the asset. Subsequent costs are included in the asset's carrying amount or recognized as a separate asset, as appropriate, only when it is probable that future economic benefits or the service potentials, associated with the item will flow to Kogi State Government and its cost can be measured reliably. Repairs and maintenance costs are charged to the statement of financial performance during the financial period in which they are incurred.

Finance costs attributable to amounts borrowed by Kogi State Government to fund the acquisition of property, plant and equipment are expensed immediately as they are incurred.

29

Assets under construction are not depreciated as these assets are not yet available for use. Depreciation on other assets is calculated using the straight-line method to allocate their cost to their residual values over their estimated useful lives.

#### a) Depreciation Rates

The following standard rates shall be applied to all Kogi State Government assets:

	Property, Plant & Equipment (PPE), Depreciation Rate			
S/N	PPE Type	Rate		
1	LAND	N/A		
2	BUILDING	2%		
3	FITTINGS	20%		
4	FURNITURES	20%		
5	HERITAGE ASSETS	N/A		
6	LABORATORY EQUIPMENTS	20%		
7	INFORMATION TECHNOLOGY (IT) EQUIPMENTS	25%		
8	MOROR CYCLES	20%		
9	MOTOR VEHICLES	20%		
10	OFFICE EQUIPMENTS	25%		
11	PLANT & MACHINERY	10%		
12	ROAD/INFRASTRUCTURE	1.3%		
13	BIOLOGICAL ASSETS	10%		

Gains or losses on disposals are determined by comparing proceeds less selling expenses with the carrying amount of the disposed asset and are included in the Statement of financial performance.

#### 6.7 Public Debt Charge

Public debt charges are interest and other expenses incurred by Kogi State Government in connection with the borrowing of funds for qualifying assets. Kogi State Government has adopted the benchmark treatment, under which public debt charges are recognized as an expense in the period in which they are incurred, regardless of how the debts are applied.

#### 6.8 Impairment of Non-financial Asset

Impairment is defined as a loss in the future economic benefits or service potential of an asset, over and above the systematic recognition of the loss of the asset's future economic benefits or service potential through depreciation. Kogi State Government assesses whether there is any indication that an asset may be impaired at each reporting date. If any such indication exists, Kogi State Government will estimate the recoverable amount of the asset. For intangible assets, irrespective of whether there is any indication of impairment, Kogi State Government will test its intangible asset with an indefinite useful life or an intangible asset not yet available for use for impairment annually by comparing its carrying amount with its recoverable amount. If there is an indication that an asset may be impaired, this may indicate that the remaining useful life, the depreciation (amortization) method, or the residual value for the asset needs to be reviewed and adjusted in accordance with the standard applicable to the asset. If the reasons for impairments recognized in previous years no longer apply, the impairment losses accordingly. reversed are

Recoverable amount is the higher of an asset's fair value less costs to sell and its value in use. Impairment loss is recognized when the recoverable amount of an asset is less than its carrying amount. The carrying amount of the asset shall be reduced to its recoverable amount.

An impairment loss shall be recognised immediately in surplus or deficit. After the recognition of an impairment loss, the depreciation (amortisation) charge for the asset shall be adjusted in future periods to allocate the asset's revised carrying amount, less its residual value (if any), on a systematic basis over its remaining useful life

#### 6.9 Cash-generating Units

A cash-generating unit is the smallest identifiable group of assets held with the primary objective of generating a commercial return that generates cash inflows from continuing use that are largely independent of the cash inflows from other assets or groups of assets. Identification of an asset's cash-generating unit involves judgment. If recoverable amount cannot be determined for an individual asset, Kogi State Government will determine the recoverable amount of the cash-generating unit to which the asset belongs (the asset's cash-generating unit).

## 7.0 Foreign Currency Transactions

Items included in the financial statements of each of Kogi State Government's entities are measured using the currency of the primary economic environment in which the entity operates ('the functional currency'). The financial statements are presented in Nigerian Naira (NGN), which is Kogi State Government's functional and presentation currency. Foreign currency transactions throughout the year are converted into Nigerian Naira at the ruling Central Bank of Nigeria (CBN) rate of exchange at the dates of the transactions. Foreign currency balances as at the year-end are valued at the exchange rates prevailing at that date.

Monetary assets and liabilities denominated in foreign currencies are translated into Nigerian Naira on the basis of the exchange rates applicable at the reporting period. Foreign exchange gains and losses that relate to debts are presented within the finance cost in the statement of financial performance. All other foreign exchange gains and losses are presented in the statement of financial performance on a net basis within other income or other expenses. Non-monetary items that are measured at fair value in foreign currency are translated using the exchange rates at the date when the fair value was determined. Translation differences on assets and liabilities carried at fair value are reported as part of the fair value gain or loss.

### 8. Significant Accounting Judgement, Estimates & Assumptions

### a) Contingent Assets

A contingent asset is a possible asset that arises from past events and of which the existence will be confirmed only by the occurrence or non-occurrence of one or more uncertain future events not wholly within the control of Kogi State Government. A contingent asset is disclosed when an inflow of economic benefits or service potential is probable.

### b) Contingent Liabilities

A contingent liability is a possible obligation that arises from past events and of which the existence will be confirmed only by the occurrence or non-occurrence of one or more uncertain future events not wholly within the control of the Kogi State Government, or a present obligation that arises from past events but is not recognised because:

- i. it is not probable that an outflow of resources embodying economic benefits or service potential will be required to settle the obligation or,
- ii. the amount of the obligation cannot be measured with sufficient reliability. The preparation of Kogi State Government financial statements in conformity with IPSAS requires management to make judgements, estimates and assumptions that affect the reported amount of revenues, expenses, assets and liabilities, and the disclosure of contingent liabilities, at the end of the reporting period. However, uncertainty about these assumptions and estimates could result in outcomes that require a material adjustment to the carrying amount of the asset or liability affected in future periods.

#### c) Estimation and Assumptions

The preparation of financial statements in conformity with IPSAS requires the use of certain critical accounting estimates. It also requires management to exercise its judgement in the process of applying Kogi State Government's accounting policies. The areas involving a higher degree of judgement or complexity, or areas where assumptions and estimates are significant to the financial statements are disclosed herein.

Estimates and judgements are continually evaluated and are based on historical experience and other factors, including expectations of future events that are believed to be reasonable under the circumstances. Kogi State Government makes estimates and assumptions concerning the future. The resulting accounting estimates will, by definition, seldom equal the related actual results.

#### d) Fair value estimation

Where the fair value of financial assets and financial liabilities recorded in the statement of financial position cannot be derived from active markets, their fair value is determined using valuation techniques including the discounted cash flow model. The inputs to these models are taken from observable markets where possible, but where this is not feasible, judgment is required in establishing fair values. Judgment includes the consideration of inputs such as liquidity risk, credit risk, financial risk and volatility. Changes in assumptions about these factors could affect the reported fair value of financial instruments.

#### e) Recoverable from Non-exchange Transactions

A recoverable is recognized when revenue is earned but cash or its equivalent is yet to be received. In accordance with revenue recognition criteria, Kogi State Government has measured its recoverable arising from tax receipts by using statistical model based on the history of collecting the particular tax in prior periods.

### f) Depreciation and Carrying Amount of Property, Plant and Equipment

The estimation of the useful lives of PPE is based on the state's accounting policy. Any material adjustment to the estimated useful lives of items of property, plant and equipment will have an impact on their carrying value.

### g) Leases

Leases of property, plant and equipment where Kogi State Government, as lessee, has substantially all the risks and rewards of ownership are classified as finance leases. Finance leases are capitalized at the inception of the lease at the present value of the minimum lease payments.

Each lease payment is allocated between the liability and finance charges so as to achieve a constant rate on the balance outstanding. The corresponding rental obligations, net of finance charges, are included in long term liabilities if the tenure is more than one year. The finance cost is charged to the profit or loss over the lease period so as to produce a constant periodic rate of interest on the remaining balance of the liability for each period.

Property, plant and equipment acquired under finance leases are depreciated on a straight-line basis over the asset's useful life or over the shorter of the asset's useful life and the lease term.

#### Financial Statements for the Year Ended 31 December 2019

#### **Notes to the Financial Statements**

#### Note 9: Government Share of FAAC (Statutory Revenue)

C/N	Description	Year E						
3/IV	Description	Actual	Budget	Variance	Year Ended 31 December 2018			
1	Forex Equalisation	1,099,505,954	200,698,829.00	(898,807,124.85)	1,462,297,141			
2	Recovered Excess Bank Charges	63,259,112	120,698,820.00	57,439,708.37	114,753,696			
3	Statutory Allocation	45,509,546,427	60,972,262,719.00	15,462,716,291.99	46,996,000,206			
4	Exchange Difference	76,055,943	1,000,000,000.00	923,944,057.23	451,866,359			
5	NNPC Refund	67,754,048	130,893,199.00	63,139,150.94	157,659,224			
6	Paris Club Refund	600,000,000	-	(600,000,000.00)	13,840,370,824			
7	Budget Augmentation	700,000,000	-	(700,000,000.00)	-			
8	Non-oil Revenue	372,647,264	2,000,000,000.00	1,627,352,735.69	-			
9	Solid Minerals (Oil Excess Revenue)	252,266,128	-	(252,266,127.75)	-			
Tota	Statutory Revenue	48,741,034,875	64,424,553,567	15,683,518,692	63,022,947,449			

These are the Gross Statutory Revenues (SR) Allocated to Kogi State Government from the Federation Accounts Allocation Committee (FAAC) on monthly basis for the period, January to December 2019. The aggregate figures for the various items of revenues to the state are as shown in the table below.

Note	Note 9 a : Government Share of FAAC (Statutory Revenue)										
s/N	MONTH	NET SRA	TOTAL DEDUCTION	EXCHANGE DIFFERENCE	NNPC REFUND	FOREX EQUALIZATIO N	EXCESS BANK CHARGES	·	PARIS CLUB REFUND	CBN CONDITIONA L BSF	TOTAL
1	January	3,225,412,141	547,311,113	6,803,671						700,000,000	4,479,526,926
2	February	2,812,556,810	628,744,397	4,531,288		338,770,240	63,259,112				3,847,861,848
3	March	2,682,193,841	585,515,812	5,867,217		299,313,119			600,000,000		4,172,889,988
4	April	2,495,220,594	585,515,812	4,476,880	67,754,048	88,659,180		372,647,264			3,614,273,779
5	May	2,957,363,284	585,515,812	5,448,378							3,548,327,474
6	June	3,379,937,491	585,515,812	7,991,393							3,973,444,696
7	July	3,750,482,835	585,515,812	7,181,071							4,343,179,718
8	August	3,639,050,955	585,515,812	7,000,188							4,231,566,955
9	September	3,666,695,773	586,652,315	7,126,039		13,666,959					4,274,141,086
10	October	3,470,607,389	668,483,103	6,530,988							4,145,621,480
11	November	3,324,117,057	757,879,600	7,689,831				252,266,128			4,341,952,616
12	December	2,645,863,259	757,879,600	5,408,998		359,096,455	•				3,768,248,311
	Total	38,049,501,430	7,460,044,997	76,055,943	67,754,048	1,099,505,954	63,259,112	624,913,392	600,000,000	700,000,000	48,741,034,875

#### Financial Statements for the Year Ended 31 December 2019

#### **Notes to the Financial Statements**

Note 10: Government Share of Value Added Tax (VAT)

S/N	Description	Year En	Year Ended 31 December 201					
		Actual	Budget	Variance	Actual			
1	Value Added Tax (VAT)	12,086,864,902	17,500,000,000	(5,413,135,098)	11,259,138,718			
	Total	12,086,864,902.36	17,500,000,000	(5,413,135,098)	11,259,138,718			

This is Kogi State Government's share of the Value Added Tax (VAT) distributed on monthly basis from the Federation Account Allocation Committee (FAAC) from January to December 2019

Note	Note 10 a : Government Share of Value Added Tax (VAT)							
S/N	Month	Year Ended 31 December 2019	Year Ended 31 December 2018					
1	January	1,049,554,321	867,451,630					
2	Febuary	1,083,828,675	985,424,856					
3	March	985,808,642	906,189,060					
4	April	938,766,453	850,247,914					
5	May	977,259,403	916,737,779					
6	June	1,090,567,864	981,314,514					
7	July	1,117,529,643	875,315,108					
8	August	970,301,789	824,058,970					
9	September	922,825,219	1,172,973,381					
10	October	947,066,221	808,623,557					
11	November	1,069,799,045	1,066,442,649					
12	December	933,557,626	1,004,359,301					
	Total	12,086,864,902	11,259,138,718					

This is Kogi State Government's share of the Value Added Tax (VAT) distributed on monthly basis from the Federation Account Allocation Committee (FAAC) from January to December 2019

#### Financial Statements for the Year Ended 31 December 2019

#### **Notes to the Financial Statements**

#### Note 11 : Tax Revenue

S/N	Tax Revenue	Year Ended 31 December 2019			Year Ended 31 December 2018
	Tax Revenue	Actual	Budget	Variance	Actual
1	Personal Income Tax (PAYE)	9,991,031,861	9,554,223,530	436,808,331	6,368,084,430
2	Direct Assesment Tax	62,204,946	417,092,535	(354,887,589)	76,140,355
3	Withholding Tax	929,070,277	735,910,272	193,160,005	485,412,868
4	Consumption Tax	11,606,114	18,555,969	(6,949,855)	11,094,404
5	Motor Vehicle Resale Tax	0	4,950,000	(4,950,000)	2,000,000
6	Property Tax	0	50,000,000	(50,000,000)	0
Tota	1	10,993,913,198	10,780,732,306	213,180,892	6,942,732,056

These are the Revenue derived or collected from taxes on income and profits, taxes levied on goods and services, payroll taxes (paye) from Civil servants and other taxes. In Kogi State such taxes include, PAYE, Direct Assessment tax, Consumption tax etc.

### Financial Statements for the Year Ended 31 December 2019

#### **Notes to the Financial Statements**

	ro	Voor Endo	Year Ended 31 December 2019		
Administrative	Description		Year Ended 31 December Actual Budget		
Code				Variance	
11100100500	STATE SECURITY TRUST FUND	10,657,841	16,682,387	(6,024,545.69)	
11100300100	OFFICE OF THE SECRETARY TO THE STATE GOVERNMENT	35,804,500	69,750	35,734,750.00	
12300100100	BUREAU OF INFORMATION SERVICES AND GRASSROOTS	600,413,475	5,000,000	595,413,475.44	
12300300100	KOGI STATE BROADCASTING CORPORATION	98,413,906	264,893,407	(166,479,500.80)	
12301300100	KOGI STATE NEWSPAPER CORPORATION	262,500	11,625	250,875.00	
12400200100	KOGI STATE FIRE AGENCY	730,000	3,482,850	(2,752,850.00)	
12500100100	OFFICE OF THE HEAD OF CIVIL SERVICE	11,430,643	23,945,089	(12,514,446.50)	
14000100100 14000100200	OFFICE OF THE STATE AUDITOR-GENERAL	7,421,505	9,929,944 7,798,143	(2,508,439.00) (1,164,263.20)	
14700100100	OFFICE OF THE LOCAL GOVT. AUDITOR-GENERAL CIVIL SERVICE COMMISSION	6,633,880 274,900	7,798,143	(504,943.00)	
15000100100	LOCAL GOVERNMENT SERVICE COMMISSION	565,000	779,843	(205,000.00)	
21500100100	MINISTRY OF AGRICULTURE	180,000	651,000	(471,000.00)	
21500500100	KOGI AGRO-ALLIED COMPANY	105,150	300,000	(194,850.00)	
21500600100	KOGI LAND DEV. BOARD	863,784	815,110	48,674.16	
22000100100	MINISTRY OF FINANCE-HQTRS	35,176,068	59,827,245	(24,651,177.50)	
22000700100	OFFICE OF THE ACCOUNTANT GENERAL	992,800	1,632,150	(639,350.00)	
22000800100	BOARD OF INTERNAL REVENUE	34,000	530,100	(496,100.00)	
22001100100	KOGI INVESTMENT & PROPERTIES LTD	4,955,545	2,013,640,819	(2,008,685,274.32)	
22200100100	MIN. OF COMMERCE & INDUSTRY	809,401,195	-	809,401,195.27	
22900100100	MINISTRY OF TRANSPORT	2,097,619,562	3,203,333,828	(1,105,714,266.34)	
22900300100	ROAD MAINTENANCE AGENCY	15,296,050	1,587,278	13,708,772.00	
23400100100	MINISTRY OF WORKS AND URBAN DEVELOPMENT	76,698,529	116,141,208	(39,442,679.36)	
23600100100	MIN. OF CULTURE & TOURISM	99,546,302	163,636,379	(64,090,076.57)	
23600300100	COUNCIL FOR ARTS AND CULTURE	12,472,000	25 201 524	12,472,000.00	
23605200100 23800100100	HOTEL AND TOURISM BOARD MINISTRY OF BUDGET AND PLANNING	42,201,498 768,000	25,201,524 898,688	16,999,974.30 (130,688.00)	
25200100100	MINISTRY OF BODGET AND PLANNING  MINISTRY OF WATER RESOURCES	32,300	600,000	(567,700.00)	
25210200100	KOGI STATE WATER BOARD	745,054	417,388	327,666.15	
25300100100	LANDS AND HOUSING SERVICE BUREAU	30,000	-	30,000.00	
25300900100	KOGI STATE TOWN PLANNING AND DEVELOPMENT BOARD	-	100,000	(100,000.00)	
26100100100	MINISTRY OF RURAL DEVELOPMENT	8,525,350	10,599,588	(2,074,238.00)	
31801100100	KOGI STATE JUDICIAL SERVICE COMMISSION	230,280,096	246,013,227	(15,733,131.06)	
32605100100	HIGH COURT OF JUSTICE	53,750,906	77,588,813	(23,837,906.61)	
32605200100	CUSTOMARY COURT OF APPEAL	44,000	3,057,452	(3,013,452.00)	
32605300100	SHARIA COURT OF APPEAL	112,800	33,480	79,320.00	
51300100100	MINISTRY OF YOUTH & SPORTS	8,056,391	21,307,638	(13,251,247.41)	
51300100200	KOGI STATE SPORTS COUNCIL	-	1,949,161	(1,949,161.00)	
51400100100	MINISTRY OF WOMEN AFFAIRS AND SOCIAL DEVELOPMENT	91,270	160,053	(68,783.00)	
51700100100	MINISTRY OF EDUCATION, SCIENCE AND TECHNOLOGY	512,000	2,713,950	(2,201,950.00)	
51700200100 51700800100	STATE UNIVERSAL BASIC EDUCATION BOARD KOGI STATE LIBRARY BOARD	1,517,000 2,996,600	651,930 4,582,343	865,070.00 (1,585,743.00)	
51700800100	ADULT & NON-FORMAL EDUCATION BOARD	2,996,600	22,449,998	(22.449.998.00)	
51700300100	KOGI STATE POLYTECHNIC, LOKOJA	8,242,000	4,650	475,350.00	
51701900100	COLLEGE OF EDUCATION, ANKPA	140,000	186,000	(46,000.00)	
51701300100	KOGI STATE UNIVERSITY, ANYIGBA	20,000	55,000	(35,000.00)	
51705400100	KOGI STATE SCIENCE, TECHNOLOGY EDUCATION AND TEACHING	623,893,721	938,069,873	(314,176,151.96)	
51705500100	SCIENCE TECHNICAL & TECHNOLOGY EDUCATION BOARD	71,122,877	176,037,616	(104,914,739.37)	
51706500100	NIGERIA-KOREA FRIENDSHIP INSTITUTE	847,979,750	1,616,244,640	(768,264,890.00)	
52100100100	MINISTRY OF HEALTH	10,027,418	2,081,434	7,945,984.00	
52102600100	KOGI STATE UNIVERSITY TEACHING HOSPITAL, ANYIGBA	114,559,246	-	114,559,246.00	
52102700100	KOGI STATE SPECIALIST HOSPITAL, LOKOJA	1,386,350	597,129	789,221.00	
52110200100	KOGI STATE HOSPITAL MANAGEMENT BOARD	4,609,185	6,925,971	(2,316,786.00)	
52110400100	COLLEGE OF NURSING AND MIDWIFERY, OBANGEDE	15,347,404	10,650,000	4,697,404.00	
52110600100	COLLEGE OF HEALTH SCIENCE & TECHNOLOGY, IDAH	95,262,800	94,498,568	764,231.87	
53500100100	MINISTRY OF ENVIRONMENT AND NATURAL RESOURCES STATE ENVIRONMENTAL PROTECTION AGENCY	15,817,365	35,000,000	(19,182,634.74)	
53501600100 53505300100		41,335,209 22,194,025	38,458,523	2,876,686.00 22,194,025.00	
55100100100	SANITATION & WASTE MANAGEMENT BOARD MINISTRY OF LOCAL GOVERNMENT AND CHIEFTAINCY AFFAIRS	35,444,265	122,995,383	(87,551,117.70)	
2800100100	MIN. OF SCIENCE AND TECHNOLOGY	19,660,092	32,116,969	(12,456,877.50)	
53505300100	SANITATION & WASTE MANAGEMENT BOARD	1,941,500	4,078,283	(2,136,783.00)	
55100100100	MINISTRY OF LOCAL GOVERNMENT AND CHIEFTAINCY AFFAIRS	210,000	225,000	(15,000.00)	
2800100100	MIN. OF SCIENCE AND TECHNOLOGY	487,600	-	487,600.00	
	5. 55.2.1527.115 (2511102551	407,000		-07,000.00	
	Total	6,205,293,207	9,392,008,427	(3,194,477,220.44)	
1		, , , , , , , , , , , , , , , , , , , ,	,	, , ,	

#### Financial Statements for the Year Ended 31 December 2019

#### Notes to the Financial Statements

Economic	: Non Tax Revenue (By Economic Code)	Year En	ded 31 December	2019	Year Ended 31 December 2018	
Code	Description	Actual	Budget	Variance		
12021008	SALARY REFUND FROM MDAS/INDIVIDUALS	-	-	-	861,050	
	RENEWAL OF PRIVATE CLINICS	1,237,185	3,439,593	2,202,408	1,824,895	
	FEES FOR REGISTRATION OF VOLUNTARY ADULT CLUBS/ASSOCIATION	586,350	1,322,344	735,994	830,900	
12020454	FEES FOR REGISTRATION OF ORPHANAGE HOMES/RENEWAL	26,000	34,875	8,875	15,000	
42020455	FEES FOR APPLICATION FORM FOR CERTIFICATE OF REGISTRATION FOR ADOPTION /	657.000	4 447 000	750,000	046 500	
12020455	FOSTERING	657,000	1,417,088	760,088	816,500	
12020708	MARRIAGE CLEARANCE	94,000	203,670	109,670	272,600	
12020452	FEES FOR APPLICATION FORM FOR REGISTRATION AND RENEWAL OF REGISTRATION	192,000	360,375	168,375	384,145	
12020472	REGISTRATION/ RENEWAL FEES OF ACCOUNTING AND AUDITING FIRMS	745,000	1,421,000	676,000	1,021,370	
12020802	RENTAL CHARGES OF THE SECRETARIAT CONFERENCE HALL	266,900	320,850	53,950	168,000	
12020703	EARNING FROM PRINTING SERVICES	730,000	3,250,350	2,520,350	1,398,000	
12020721	EARNINGS FROM WORKSHOPS AND SEMINARS ON MANAGEMENT OF HOTELS RELATED ESTABLISHMENT	480,000	300,000	(180,000)	200,000	
12020427	ANNUAL RENEWAL OF AUCTIONEER PERMIT	23,735,000	9,218,625	(14,516,375)	3,965,000	
12020611	SALES OF UNSERVICEABLE VEHICLE, PLANTS AND EQUIPMENT	3,860,550	10,000,000	6,139,450	3,708,691	
12020421	CONTRACT DOCUMENT NON-REFUNDABLE TENDER FEES	8,841,000	4,887,155	(3,953,845)	2,477,485	
12021419	EARNING FROM MASS TRANSIT BUSES/INTERCITY BUS SERVICES	71,505,200	110,323,455	38,818,255	21,502,400	
12020408	CONTRACT REGISTRATION/RENEWAL FEES	1,072,850	2,080,644	1,007,794	950,490	
12020407	2% DEVELOPMENT LEVY	172,814,379	378,927,072	206,112,693	269,701,232	
12020617	SALES OF APPLICATION / EMPLOYMENT FORM	252,950	2,610,768	2,357,818	1,449,200	
12020801	RENT FROM STAFF QUARTERS (JUNIOR AND SENIOR)	4,729,160	-	(4,729,160)	1,761,766	
12020401	STAMP DUTY FEES	9,967,720	11,515,617	1,547,897	8,514,229	
12020405	TAX CLEARANCE CERTIFICATE	894,500	5,365,800	4,471,300	3,117,500	
12020786	EARNINGS FROM HAULAGE	408,140,100	1,243,900,269	835,760,169	389,252,500	
12021437	TAX AUDIT	1,108,627,912	992,633,740	(115,994,172)	753,632,254	
12021508	ECONOMIC DEVELOPMENT LEVY	-	157,356,667	157,356,667	99,631,843	
12021504	INDIVIDUAL DEVELOPMENTAL LEVY	10,914,364	201,361,673	190,447,309	142,255,023	
12020118	BUILDING POST APPROVAL FEES	4,830,743	38,581,397	33,750,654	21,013,219	
12020431	BUILDING PLAN APPROVAL FEES	14,786,807	14,992,195	205,388	17,183,611	
12020432	SITE AND BUILDING INSPECTION FEES	2,454,812	1,105,073	(1,349,739)	817,828	
12020435	FEES FROM SIGNBOARD/BILL BOARD	15,808,800	7,229,041	(8,579,759)	3,937,265	
12020438	BUILDING PLAN PROCESSING FEES	9,876,830	12,839,450	2,962,620	13,494,995	
12020484	WATER BOARD FORM FEES	4,000	112,181	108,181	96,500	
12020485	WATER RATE	7,649,750	10,168,881	2,519,131	18,168,660	
12020486	WATER CONNECTION FEES	468,250	139,849	(328,401)	298,200	
12020754	OTHERS EARNINGS FROM WATER BOARD	281,950	127,875	(154,075)	110,000	
12020760	EARNINGS FROM COLLEGE OF EDUCATION, ANKPA	29,778,203	107,702,058	77,923,855	58,773,665	
12020738	EARNINGS FROM RADIO ADVERTISEMENT	850,445	22,279,052	21,428,607	10,192,354	
12020635	SALES OF GRAPHICS NEWSPAPER	6,971,060	9,885,769	2,914,709	6,040,625	
12020747	ADVERTISEMENT AND CLASSIFIED NOTICES	-	44,175	44,175	3,166,300	
12020622	SALES OF APPLICATION FORM FOR VOCATIONAL INSTITUTION	1,346,950	185,626	(1,161,324)	200,339	
12020770	EARNINGS FROM KOGI STATE POLYTECHNIC	32,473,350	271,832,753	239,359,403	217,194,881	
12020506	ENVIRONMENTAL LEVY	18,008,092	27,038,006	9,029,915	14,208,571	
12020740	EARNINGS FROM SHOP RENTAGE	-	895,125	895,125	385,000	
12020751	EARNINGS FROM FIRE AGENCY	6,633,880	7,798,143	1,164,263	4,566,540	
12020780	OTHER EARNINGS FROM COLLEGE OF EDUCATION (TECHNICAL), KABBA	10,419,500	16,681,701	6,262,201	8,883,775	
12020491	SURGICAL OPERATION FEES	5,876,920	13,039,746	7,162,826	6,142,230	
12020493	SERVICES CHARGES (DRF)	193,639,877	2,372,729	(191,267,148)	1,758,585	
12020620	SALES OF DRUGS	41,476,371	30,337,327	(11,139,044)	24,799,845	

#### Financial Statements for the Year Ended 31 December 2019

#### Notes to the Financial Statements

Economic	: Non Tax Revenue (By Economic Code)	Year En	ded 31 December	Year Ended 31 December 2018	
Code	Description	Actual	Budget	Variance	Actual
12020628	SALES OF OPD CARDS	9,999,865	16,550,362	6,550,497	6,997,065
12020731	EARNINGS FROM HDRF (DRUGS, REAGENTS & CONSUMABLE)	2,197,063	2,372,729	175,667	2,718,535
12020494	HOSPITAL BED CHARGES	4,146,075	11,785,391	7,639,316	4,998,290
12020732	EARNINGS FROM OPHTHALMIC SERVICES	128,300	238,325	110,025	115,300
12020734	EARNINGS FROM AMBULANCE SERVICES (HIRING)	933,700	4,362,500	3,428,800	600,000
12020735	EARNINGS FROM X-RAY SERVICES	2,439,885	2,327,659	(112,226)	1,633,130
12020796	EARNINGS FROM NHIS	11,418,160	25,731,790	14,313,630	16,689,946
12020106	HIDES AND SKIN BUYER LICENSE	27,765	22,088	(5,677)	16,500
12020439	PRODUCE GRADING FEES	3,209,530	15,464,040	12,254,510	6,750,500
12020443	CLINICAL TREATMENT CHARGES (VET)	550,020	368,885	(181,135)	286,870
12020444	REGISTRATION OF SLAUGHTER SLABS/MEAT	750,400	673,504	(76,896)	482,270
12020604	SALES OF GRAINS	-	16,973	16,973	7,300
12020605	SALES OF VEGETABLES	97,100	-	(97,100)	64,500
12020716	IRRIGATION WATER RATE	4,000	22,088	18,088	12,500
12020762	OTHERS EARNINGS FROM KOGI STATE BROADCASTING CORPORATION	11,030,643	1,666,037	(9,364,606)	716,575
12021404	DOCUMENTATION/ RENEWAL OF REGULATED PREMISES I.E. SCHOOLS, RESTAURANTS,	785,000	2,263,969	1,478,969	1,289,250
42024405	HOTELS, PURE WATER FACTORIES, BAKERIES ETC REGISTRATION OF PRIVATE SERVICE PROVIDERS UNDER PUBLIC PRIVATE PARTNERSHIP	5 000	04.075	76.075	CT 000
12021405	INITIATIVE (PPPI)	5,000	81,375	76,375	65,000
12020623	SALES OF FOREST PRODUCTS	775,000	5,983,388	5,208,388	3,504,555
12020459	REGISTRATION/RENEWAL OF BUSINESS PREMISES FEES	70,407,529	100,306,900	29,899,371	54,732,606
12020460	COOPERATIVE REGISTRATION, AUDIT AND SUPERVISION FEES	620,000	2,586,708	1,966,708	1,228,563
12020723	EARNINGS FROM TREE FELLING OPERATION	32,909,415	106,350,533	73,441,118	29,566,678
12020430	APPEAL FEES	52,670	75,772	23,102	42,490
12020461	OATH/AFFIDAVIT FEES	38,600	84,281	45,681	46,050
12020440	RENEWAL FEES FOR PRIVATE INSTITUTION	1,878,500	1,767,000	(111,500)	820,000
12020468	ESTABLISHMENT OF NURSERY/PRIMARY SCHOOL PROCESSING FEES	675,000	2,042,048	1,367,048	1,133,300
12020469	REGISTRATION OF PRIVATE INSTITUTION	3,660,000	2,999,250	(660,750)	1,455,000
12020422	COURT FEES	2,780,382	12,094,253	9,313,871	6,411,726
12020423	PROBATE FEE	947,714	2,964,252	2,016,538	1,671,737
12020503	COURT FINES	4,328,294	8,198,294	3,870,000	4,660,531
12020414	SITE ANALYSIS FEE	305,000	604,500	299,500	297,000
12020416	RENTAL VALUATION	5,578,000	4,280,095	(1,297,905)	2,974,901
12020742	EARININGS FROM PLOT ALLOCATION	8,625,835	13,021,540	4,395,705	6,706,465
12020417	GROUND RENTS/RE-CERTIFICATION FEES	180,825,549	200,000,000	19,174,451	297,384,571
12020418	APPLICATION FEES FOR PLOT ALLOCATION	12,539,970	1,483,350	(11,056,620)	920,492
12020482	ENVIRONMENTAL IMPACT ASSESSMENT FEES	1,585,000	3,065,513	1,480,513	1,653,500
12020781	EARNINGS FROM KOGI STATE SPECIALIST HOSPITAL	11,374,361	692,420	(10,681,941)	5,602,975
12020797	OTHER EARNINGS FROM KOGI STATE COLLEGE OF NURSING	41,272,209	35,948,685	(5,323,524)	63,222,350
12020457	FEES ON REGISTRTION OF YOUTHS CLUBS AND ORGANISATION	12,000	200,000	188,000	24,300
12020412	SURVEY FEES	1,640,698	2,677,855	1,037,157	1,320,371
12020415	DOCUMENT REG AND SEARCH FEES	2,363,900	2,843,475	479,575	2,129,500
12020788	EARNINGS FROM ADMINISTRATIVE CHARGES FOR CONVERSION OF TITLE	3,596,289	4,581,831	985,542	2,608,144
12020107	FISHING LICENSES / PERMIT	83,500	34,875	(48,625)	43,500
12020603	SALES OF CHEMICAL	70,403	699,581	629,179	472,555
12020713	FOOD, SNACKS AND DRINKS	-	11,625	11,625	5,000
12020718	EARNINGS FROM POOLS BETTINGS AND GAMING MACHINE	5,634,000	3,138,750	(2,495,250)	1,733,364

#### Financial Statements for the Year Ended 31 December 2019

#### Notes to the Financial Statements

Economic		Year En	ded 31 December	2019	Year Ended 31 December 2018
Code	Description	Actual	Budget	Variance	Actual
12020425	ADMIN. FEES FOR UNSERVICEABLE PLANTS, VEHICLES AND MATERIALS	814,496	471,208	(343,288)	399,970
12020775	EARNINGS FROM KOGI STATE LIBRARY BOARD	140,000	186,000	46,000	80,000
12020776	OTHERS EARNINGS FROM KOGI STATE UNIVERSITY, ANYIGBA	8,001,100	508,352,415	500,351,315	308,475,355
12020752	EARNINGS FROM STATE SECURITY TRUST FUND	98,413,906	264,893,407	166,479,501	162,307,748
12021408	ENFORCEMENT & PROSECUTION OF SANITARY DEFAULTERS	-	787,826	787,826	338,850
12021410	SAVE ONE MILLION LIVES (PROGRAMME FOR RESULT)	-	-	-	209,797
12020409	TUITION FEES	1,472,977,141	1,818,653,092	345,675,951	865,259,198
12020764	EARNINGS KOGI HOTEL & TOURISM BOARD	47,500	200,000	152,500	294,500
12020121	REGISTRATION OF HERBALIST	-	150,000	150,000	15,000
12020102	ENHANCED NATIONAL DRIVER'S LICENSE (ENDL)	28,650,000	31,742,876	3,092,876	21,525,404
12020103	LEARNERS' PERMIT	4,573,350	10,147,500	5,574,150	5,470,950
12020114	MOTOR VEHICLE LICENCES	54,742,050	47,785,691	(6,956,359)	40,466,100
12020402	MOTOR VEHICLE REGISTRATION	24,822,300	65,985,000	41,162,700	32,200,000
12020403	NEW NUMBER PLATE RATE	31,690,000	35,500,496	3,810,496	26,343,635
12020404	CERTIFICATE OF ROAD WORTHINESS	33,697,791	21,433,871	(12,263,920)	12,840,150
12021507	INFRASTRUCTURAL MAINTENANCE LEVY	13,354,000	63,973,800	50,619,800	33,048,000
12020433	BUILDING PLAN REGISTRATION FEES	2,211,899	458,097	(1,753,802)	587,031
12020501	PENALTY	605,240	8,091	(597,149)	3,480
12020107	CAR LOAN REPAYMENT FROM CAR REFURBISHING LOAN	39,013,859	-	(39,013,859)	31,492,677
12020437	FEES FOR LOCAL FAIR IN THE STATE	42,000	279,000	237,000	120,000
12020465	ENVIRONMENTAL PERMIT FEES	212,661	1,685,625	1,472,964	729,000
12020602	SALES OF FINGERLINGS	-	8,951	8,951	3,850
12020712	PEST CONTROL SERVICES	-	1,860	1,860	4,300
12020750	EARNINGS FROM WASTE MANAGEMENT AND SANITATION BOARD	536,000	803,288	267,288	375,500
12021403	DUMPSITE USERS CHARGE	450,000	81,375	(368,625)	35,000
12020644	SALE OF REGISTRATION FORMS	28,000	57,550	29,550	14,000
12020755	OTHER EARNINGS FROM HOSPITALS MANAGEMENT BOARD	15,672,165	10,000,000	(5,672,165)	9,255,500
12021443	EARNING FROM AMUSEMENT PARKS	-	534,750	534,750	230,000
12020759	OTHER EARNINGS FROM CHRISTIAN PILGRIMS WELFARE BOARD	35,770,500	18,600	(35,751,900)	8,000
12020720	EARNINGS FROM CULTURAL NIGHT SHOWS	-	395,250	395,250	170,000
12020753	OTHERS EARNINGS FROM TOWN PLANNING AND DEVELOPMENT BOARD	2,459,276	1,168,794	(1,290,482)	1,527,785
12020119	DESIGN AND MAINTENANCE OF STREET NAMING	716,500	1,206,675	490,175	777,000
12020487	WATER RECONNECTION FEES	121,400	50,802	(70,598)	155,600
12020116	REGISTRATION OF NEW HOSPITALS & CLINICS	287,500	510,338	222,838	247,000
12020761	EARNINGS AGRO-ALLIED INVESTMENT COMPANY	992,800	1,632,150	639,350	702,000
12020453	FEES FOR APPLICATION FORM FOR REGISTRATION OF DAY-CARE CENTRES	6,000	32,666	26,666	57,385
12021424	GENERAL SERVICES	34,400	19,274	(15,126)	584,490
12020707	EARNINGS FROM NOTICE OF MARRIAGE	1,170,200	188,325	(981,875)	219,050
12020458	FEES ON APPLICATION AND RENEWAL FORMS FOR REGISTRATION OF YOUTH ORGNISATIONS	-	13,950	13,950	
12021414	USED OF STADIUM (RELIGION AND POLITICAL RELLIES)	500,000	2,500,000	2,000,000	335,000
	PROCESSING OF PRIVATE LAYOUT FEES	1,350,000	81,375	(1,268,625)	· · · · · · · · · · · · · · · · · · ·
	CONTRACT IDENTITY CARD	-	140,512	140,512	60,435
	PROCEEDS FROM OWNER-OCCUPIER HOUSING SCHEME	13,232,373	3,904,719	(9,327,654)	·
	HOTEL REGISTRATION	695,054	205,763	(489,291)	·

#### Financial Statements for the Year Ended 31 December 2019

#### **Notes to the Financial Statements**

Economic	Description	Year End	led 31 December	2019	Year Ended 31 December 2018	
Code	Description	Actual	Budget	Variance	Actual	
12020772	EARNINGS FROM KOGI STATE ENVIRONMENTAL PROTECTION BOARD	389,500	939,300	549,800	475,000	
12020475	SURFACE RENT (CHARGES) FROM QUARRY LEASE, MINING LEASE	400,315	10,000,000	9,599,685	6,643,927	
12020636	SALES OF PILGRIMAGE APPLICATION FORMS	34,000	51,150	17,150	230,000	
12020441	FEES FROM VOCATIONAL IMPROVEMENT CENTRES	7,000	10,000	3,000	2,000	
12020424	REGISTRATION OF CONTRACTORS	831,875	209,250	(622,625)	150,000	
12020709	REGISTRATION OF MARRIAGE	185,050	230,175	45,125	410,000	
	SALES OF GOVERNMENT PUBLICATION/BIDDINGS	-	232,500	232,500	141,000	
	CONSULTANCY REGISTRATION FEES	_	465,000	465,000	295,600	
	CHURCH MARRIAGE LICENCES	60,000	83,700	23,700	104,900	
12021104	CULTURAL PERFORMANCES	22,600	200,000	177,400	86,600	
12020769	EARNINGS FROM KOGI LAND DEVELOPMENT BOARD	34,000	530,100	496,100	1,408,399	
12020631	SALES OF ADMISSION FORMS	-	71,145	71,145	30,600	
12020436	REGISTRATION OF HOSPITALITY AND TOURISM RELATED ENTERPRISES	45,000	75,563	30,563	32,500	
12020719	EARNINGS FROM PACKAGE TOURS	15,000	34,875	19,875	15,000	
12021418	EARNING FROM LOKOJA MEGA TERMINAL /MOTOR PARKS	-	-	-	74,010,000	
	CONTRACT PROCESSING FEE	60,000	-	(60,000)	30,000	
	SALES OF FERTILIZER	-	-	-	5,470,000	
	REGISTRATION FEES FROM SOLID MINERALS OPERATION	25,000	149,962	124,962	64,500	
	NEW TRACTOR/BULLDOZER HIRING	30,370,350	14,189,650	(16,180,700)	2,488,750	
	AUCTION SALES/RELEASE OF ARRESTED STRAY ANIMALS	40,000	55,800	15,800	48,000	
	REVENUE FROM CONFLUENCE BEACH HOTEL	230,500	- 142.012	(230,500)	45,000	
	1% SEMINAR APPLICATION PROCESSING FEES	733,784	142,813	(590,971)	286,125	
	EARNINGS FROM LABORATING SERVICES SALES OF VOLUMETRIC MEASURES	16,816,393	16,397,900 22,088	(418,493) 22,088	13,782,625 9,500	
	REGISTRATION / RENEWAL OF PATENT MEDICINE STORE	2,319,500	281,907	(2,037,593)	315,625	
	ROAD TRAFFIC OFFENCES	2,223,000	3,293,363	1,070,363	495,195	
	OTHERS EARNINGS FROM KOGI INVESTMENT & PROPERTIES	15,218,300	343,868	(14,874,432)	147,900	
	SALES OF FORMS	30,000	24,870,060	24,840,060	10,704,485	
	RENT ON STADIUM	1,517,000	651,930	(865,070)	375,400	
	POST UTME SCREENING FEES	1,895	3,917	2,022	1,685	
	CHARTING FEE FOR C OF O	4,462,475	2,786,042	(1,676,433)	2,171,658	
12021409	FUMIGATION SERVICES BY THE BOARD	2,500	4,650	2,150	3,000	
12020495	CIVIL SERVICE EXAM FEES	8,000	172,980	164,980	284,400	
12020488	CITIZENSHIP FEES	262,500	-	(262,500)	112,500	
12020109	AUCTIONEERS LICENSE	50,000	46,267	(3,733)	139,900	
	TRADE TEST CHARGES	59,000	-	(59,000)	8,000	
	STUDENTS ONLINE REGISTRATION	-	-	-	2,413,999	
	EARNINGS FROM MORTUARY SERVICES	1,751,250	3,539,690	1,788,440	1,028,700	
12021515		118,805	244,590	125,785	125,200	
	RECERTIFICATION & CONFIRMATION FEES	589,000	988,555	399,555	968,185	
	REGISTRATION OF SAW MILLERS	290,000	162,750	(127,250)	3,620,000	
	EARNINGS FROM MOW FILLING STATION, ANKPA	12,472,000	-	(12.472.000)	1,562,500	
	EARNINGS FROM PLANT HIRING SERVICES OTHER GENERAL REFUNDS FROM MDAS, INDIVIVUALS & OTHER ENTITIES	674,509,125		(12,472,000) (674,509,125)	65,470,000 82,049,056	
	CHARTING FEE FOR R OF O	784,200	1,903,943	1,119,743	849,900	
	TRANSITION EXAM FEES	303,500	1,303,343	(303,500)	30,000	
	HAULAGE FEES ON SOLID MINERALS	-	-	(303,300)	570,000	
	REGISTRATION OF POWER SAW OPERATION	_	279,000	279,000	120,000	
	JSS EXAMINATION FEES	85,726,526	5,000,000	(80,726,526)	10,000	
	EARNINGS FROM RESEARCH AND DOCUMENTATION	5,928,000	4,894,795	(1,033,205)	3,840,288	
	DEPOSIT FEE FOR R OF O	83,000	1,046,268	963,268	19,000	
	EARNINGS FROM REGISTRATION/RENEWAL OF DRIVING SCHOOLS	-	-	-	30,910	
	SURVEY BILL FEE FOR C OF O	1,558,765	1,531,193	(27,572)	999,129	
12020420	CHANGE OF LAND USE.	55,000	46,500	(8,500)	80,970	
12021516	PROCESSING FEE WITH C OF O	693,110	267,375	(425,735)	577,850	
12020471	2% EDUCATION DEVELOPMENT LEVY	83,033,279	-	(83,033,279)	-	
12021456	EARNINGS FROM PURE WATER FACTORY	22,194,025	-	(22,194,025)	-	

#### Financial Statements for the Year Ended 31 December 2019

#### **Notes to the Financial Statements**

#### Note 12 a : Non Tax Revenue (By Economic Code)

Economic	Description	Year En	ded 31 December	2019	Year Ended 31 December 2018	
Code	Description	Actual	Budget	Variance	Actual	
12021402	COLLECTION AND DISPOSAL OF SOLID WASTE FROM PREMISES	113,000	-	(113,000)	-	
12020447	REGISTRATION OF VETERINARY CLINICS	10,000	-	(10,000)	-	
12020105	ANIMAL TRADE LICENSE	3,000	5,000,000	4,997,000	-	
12020637	SALES OF HAJJ REGISTRATION FORMS	600,418,475	5,000,000	(595,418,475)	-	
12021417	EARNING FROM TRICYCLES AND MOTOR BIKES	220,000	513,825	293,825	-	
12020726	EARNINGS FROM REPAIR AT WORKSHOP	41,122,000	-	(41,122,000)	-	
12021529	GEOGRAPHICAL INFORMATION SYSTEM (GIS) FEES	330,000	2,000,000	1,670,000	-	
12020456	FEES FOR REGISTRATION OF PUPILS INTO MINISTRY'S NUR/PRIMARY SCHOOL, GADUMO	20,000	-	(20,000)	-	
12021510	EVENING CLASSES/EXTRA-MURAL CENTRES/CLASSES (AANFE)	4,000	10,000	6,000	-	
12021105	CRAFTS CERAMICS AND SCULPTURE	9,700	100,000	90,300	-	
12021512	REGISTRATION OF POST LITERACY CLASSES (EXAM)	5,000	10,000	5,000	-	
12021513	FEES FROM BASIC LITERACY EXAMINATION	4,000	10,000	6,000	-	
12020767	EARNINGS FROM STATE TEACHING SERVICE COMMISSION	10,027,418	2,000,000	(8,027,418)	-	
12020467	COMMON ENTRANCE EXAM FEES	22,122,000	10,000,000	(12,122,000)	-	
12020803	RENT FROM SECRETARIAT OPEN SPACE	-	150,000	150,000	-	
12020618	SALES OF APPLICATION FOR TRANSFER OF SERVICE FORMS	-	100,000	100,000	-	
12020639	SALES OF GAZETTES & CSC ANNUAL REPORTS	-	100,000	100,000	-	
12021441	EARNING FROM RICE FARMING/MILLING	-	20,000,000	20,000,000	-	
12020654	SALES OF NON-ESSENTIAL GOVERNMENT ASSETS	-	1,990,000,000	1,990,000,000	-	
12021010	LOANS REPAYMENT GENERAL	-	10,000,000	10,000,000	-	
12020504	CLAMPING SERVICES	-	5,000,000	5,000,000	-	
12020123	COMPUTERISED VEHICLE TESTING SERVICES	-	8,000,000	8,000,000	-	
12020901	REVENUE FROM CONFLUENCE BEACH HOTEL	-	104,625	104,625	-	
12021103	PRINTING AND GRAPHIC	-	100,000	100,000	-	
12021106	MUSEUM, RESEARCH AND PUBLICATION	-	50,000	50,000	-	
12021519	SURVEY DEPOSIT FEE FOR C OF O	-	94,755	94,755	-	
12020705	EARNINGS FROM CERAMICS	-	174,375	174,375	-	
12021511	REGISTRATION AND RENEWAL OF CONTINUING EDUCATION CENTRES (NGO)	-	15,000	15,000	-	
12021502	STATIONERIES AND CONSULTATION FEE	-	400,000	400,000	-	
12020649	SALES OF CUSTOMIZED (ITEMS) MATERIALS	-	50,000	50,000	-	
		6,205,293,207	9,392,008,427	3,186,715,220	4,520,456,754	

These are recurring revenue earned by the State Government from sources other than taxes. They include Fees, Rental of Government properties, Earnings, Stamp duties etc.

#### Financial Statements for the Year Ended 31 December 2019

#### **Notes to the Financial Statements**

#### NOTE 13: Aids & Grants

C/N	Description	Year En	ded 31 Decemb	Year Ended 31 December 2019			
3/N	Description	Actual	Budget	Variance	Actual		
1	SPECIAL GRANTS/DONATIONS TO STATE GOVERNMENT/REFUNDS	-	8,710,000,000	8,710,000,000	36,691,242		
2	ACCELERATING NUTRITION RESULTS IN NIGERIA	35,900,000	936,000,000	900,100,000	-		
3	STATE FISCAL TRANSPARANCY, ACCOUNTABILITY AND SUSTAINABILITY (SFTAS) PROGRAMME FOR RESULTS	-	5,000,000,000	5,000,000,000	-		
4	YESSO STATE LEAD S4J TRAINING OF BENEFICIARIES IN PARTNERSHIP WITH KOICA-LOKOJA 15,000 X 45,000		675,000,000	675,000,000	-		
5	SPECIAL GRANTS FOR PRIMARY SCHOOL FUNDING (UBEC)	-	1,412,682,704	1,412,682,704	-		
6	SAVE ONE MILLION LIVES (PROGRAMME FOR RESULT)	-	1,000,000,000	1,000,000,000	-		
7	GRANT FROM FGN ON ECOLOGICAL / FLOOD	-	1,000,000,000	1,000,000,000	-		
8	EROSION AND WATERSHED MANAGEMENT INFRASTRUCTURE INVESTMENTS NEW MAP		4,000,000,000	4,000,000,000	-		
9	YESSO NET (MUTILATERAL)	181,589,598	510,000,000	328,410,402	-		
10	FADAMA II (MUTILATERAL)	70,882,792	-	(70,882,792)	-		
11	AGRO-PROCESSING, PRODUCTIVITY ENHANCING AND LIVELIHOOD SUPPORT (APPEALS) WORLD BANK SUPPORT.	2,388,660,831	1,800,000,000	(588,660,831)	-		
12	WORLD BANK ASSISTED RURAL ACCESS AND AGRICULTURAL MARKETING PROJECT (RAMP I & II)	300,356,391	500,000,000	199,643,609	-		
13	COMMERCIAL BANK FACILITIES TO KOGI STATE GOVERNMENT(TERM LOAN, BRIDGING FACILITIES, OVERDRAFTS)	-	6,000,000,000	6,000,000,000	-		
14	ACCOUNTS/INFRASTRUCTURE DEVELOPMENT DEBTS FINANCING/DONOR AGENCIES	-	8,000,000,000	8,000,000,000	-		
15	STABILIZATION FUND	-	500,000,000	500,000,000	-		
16	WORLD BANK ASSISTED COMMUNITY AND SOCIAL DEVELOPMENT (MUTILATERAL)	-	550,000,000	550,000,000	-		
17	KOGI STATE PUBLIC SECTOR GOVERNANCE REFORM & DEVELOPMENT PROJECT	-	300,000,000	300,000,000	-		
Total (	GRANTS	2,977,389,612	40,893,682,704	37,916,293,092	36,691,242		

These are monies coming from other Agencies for specific projects. In Kogi State, aids and grants are mostly from World Bank for specific project in the state. Such Grants include that for, NEWMAP, YESSO, FADAMA III, APPEALS and ANRIN projects

Not	Note 14 : Interest Earned								
c /Ni	Decription	Year Ende	d 31 Decem	Year Ended 31 December 2018					
3/ IV	Decription	Actual	Budget	Variance	Actual				
1	Bank Interest	-	-	1	143,952,448				
Tota	l Interest Earned	-	-	-	143,952,448				

#### Financial Statements for the Year Ended 31 December 2019

#### **Notes to the Financial Statements**

N	o	TE	15	:	Sa	laries	&	Wages
---	---	----	----	---	----	--------	---	-------

		Year En	ded 31 December 2	2019	Year Ended 31 December 2018
S/N	Description	Actual	Budget	Variance	Actual
SALAF	RIES AND WAGES			•	
1	SALARY	33,541,521,243	33,790,909,948	249,388,705	24,816,570,765
2	SALARIES AND ALLOWANCE OF STATUTORY OFFICE HOLDERS	107,730,651	1,429,713,842	1,321,983,191	189,457,948
3	AUXILLARY STAFF	3,622,752	14,174,513	10,551,761	4,275,655
4	SALARY ARREARS	26,627,188	65,779,126	39,151,938	(
5	OVERTIME PAYMENT	0	400,000	400,000	(
Total	SALARIES AND WAGES	33,679,501,833.71	35,300,977,429.00	1,621,475,595.29	25,010,304,368.85
ALLO\	WANCE AND SOCIAL CONTRIBUTION				
1	RECESS ALLOWANCE/VACATION & RESEARCH ALLOWANCE FOR JUDGES	-	140,000,000	140,000,000	6,767,553
2	AUXILIARY STAFF & IT STUDENTS ALLOWANCE	-	300,000	300,000	18,467,635
3	NYSC ALLOWANCES	-	40,950,000	40,950,000	1,533,000
4	FURNITURE ALLOWANCE FOR HON. MEMBERS/CLERK OF THE HOUSE	60,842,052	120,000,000	59,157,949	-
5	STAFF WELFARE	-	21,100,000	21,100,000	-
6	LEGISLATIVE DUTY ALLOWANCE	-	39,409,698	39,409,698	-
7	OUTFIT ALLOWANCE	-	34,438,442	34,438,442	-
8	HAZARD ALLOWANCE	-	5,000,000	5,000,000	-
9	SHIFT ALLOWANCES	-	5,000,000	5,000,000	-
10	CALL DUTY ALLOWANCE	-	5,000,000	5,000,000	-
11	UNIFORM ALLOWANCES	-	5,000,000	5,000,000	-
12	ALLOWANCES FOR CASUAL LABORERS AND ITF ATTACHMENT	-	6,100,000	6,100,000	-
13	MAGISTRATE DRESSING ALLOWANCE	-	1,000,000	1,000,000	-
14	STATE WITNESS CLAIM	-	1,000,000	1,000,000	-
15	COUNSEL ASSIGNED TO COURT	-	1,000,000	1,000,000	-
16	CORONERS INQUEST	-	300,000	300,000	-
17	FURNITURE ALLOWANCE	-	1,000,000	1,000,000	-
18	BOARD MEMBERS/EARNED ALLOWANCES	-	425,900,000	425,900,000	-
19	OVERSEAS DUTY ALLOWANCES	-	1,500,000	1,500,000	-
20	MEDICAL STUDENT ALLOWANCE	-	40,000,000	40,000,000	
Total	ALLOWANCE AND SOCIAL CONTRIBUTION	60,842,051.50	893,998,140.00	833,156,088.50	26,768,188.16
Grand	l Total Salaries & Wages	33,740,343,885.21	36,194,975,569.00	2,454,631,683.79	25,037,072,557.01
3.4.10	Total Salaries & Wages	33,770,373,003.21	30,134,373,303.00	=j-3-j03±j003.73	23,031,012,331.01

These are salaries and wages paid by Kogi State Government to Civil Servants as compensation for holding office or employment for the period January to December 2019. The cumulative figure paid through respective Economic Line items are as shown above.

#### Financial Statements for the Year Ended 31 December 2019

#### **Notes to the Financial Statements**

#### NOTE 16: Social Benefits

C/N	Description	Year Ended	Year Ended 31 December 2019			
5/ IV	Description	Actual	Budget	Variance	Actual	
SOCI	AL BENEFITS	·				
1	Actual Pension	25,584,681,157	-	25,584,681,157	5,403,967,794	
2	Gratuity & Arrears	10,870,809.88	-	10,870,810	21,297,444	
3	Death Expenses	9,872,094.1		9,872,094	11,517,057	
4	Burial Expenses	1,871,029		1,871,029	-	
		· · · · · · · · · · · · · · · · · · ·				
Total	SOCIAL BENEFITS	25,607,295,089.97	-	25,607,295,089.97	5,436,782,295.19	

Social benefits are employees' benefits given by Kogi State Government in exchange for services rendered by the employees. They are provided either to employees directly or to their dependants or to others parties as may be so determined. In Kogi State, Employees' Social benefits include, Pension, Gratuity, Medical expenses and Death benefits. Above is the cummulative amount paid by Kogi State Government as Social Benefits to employees for the year ended 31 December 2019.

### Financial Statements for the Year Ended 31 December 2019

#### Notes to the Financial Statements

Economic	Overhead Costs	Year I	Ended 31 December 2	Year Ended 31 December 2018	
Code	Description	Actual	Budget	Variance	Actua
22020512	1% LOCAL GOVERNMENT TRAINNING FUND	250,364,886	330,852,700	80,487,814	(
22020109	1ST & 2ND PRE-HAJJ VISITS	34,277,080	35,000,000	722,920	29,846,320
22021210	3% RETENTION COMMISSION FEES ON REVENUE GENERATION BY STATE MDAS	-	5,000,000	5,000,000	(
22020666	ABANDONED BABIES EXPENSES	750,000	10,563,408	9,813,408	(
22020748	ACCREDITATION OF COURSES	560,000	10,500,000	9,940,000	71,042,822
22021105	ACCREDITATION OF TECHNICAL SCHOOLS	17,500,000	20,000,000	2,500,000	(
22021208	ACOUNTING FOR FIXED ASSETS EXPENSES	145,622,500	150,000,000	4,377,500	5,185,450
22020742	ADVOCACY, MONITORING & SENSITIZATION IN THE LGAS	-	1,119,000	1,119,000	(
22020208	AERIAL FIELD MAINTENANCE	-	600,000	600,000	(
22020773	AGENCY AND FREIGHT CHARGES	2,200,000	4,000,000	1,800,000	(
22021083	AGENCY FOR ADULT AND NON-FORMAL EDUCATION: GENERAL EXPENSES	-	5,000,000	5,000,000	(
22020706	AGRIC TRADE SHOW	-	5,000,000	5,000,000	(
22020217	ALTERNATIVE POWER GENERATION	13,700	600,000	586,300	
22020714	ANNUAL BOARD OF SURVEY	5,762,000	10,520,200	4,758,200	3,702,000
22021014	ANNUAL BUDGET EXPENSES AND ADMINISTRATION	29,500,000	30,000,000	500,000	48,550,749
22020617	ANNUAL FESTIVALS ATTENDANCE	49,798,500	60,000,000	10,201,500	67,800,260
	ARRANGEMENTS/ORGANIZATION OF PILGRIMS/SPONSORSHIP OF				
22020728	OFFICIALS & GOVT. DELEGATION FOR HAJJ/PILGRIMAGE EXERCISE	667,251,975	360,000,000	(307,251,975)	220,244,423
22021028	ASSISTANCE TO DESTITUTES	-	1,000,000	1,000,000	(
22020633	ASSISTANCE TO N.Y.S.C	52,686,000	57,180,000	4,494,000	2,215,000
22020696	ASSISTANCE TO NIGERIA LEGION -EX SERVICEMEN	6,200,000	7,000,000	800,000	1,050,000
22020665	ASSISTANCE TO PAYER PATIENTS	-	200,000	200,000	(
22021043	ASSISTANCE TO STUDENTS' ASSOCIATION	9,700,100	10,000,000	299,900	(
22020668	ASSISTANCE TO THE LESS PRIVILEDGED	10,000,000	10,000,000	-	4,500,000
22020649	ASSIZES EXPENSES	-	5,000,000	5,000,000	(
22021016	EXTERNAL AUDIT FEE	236,620,000	240,000,000	3,380,000	
22021016	AUDIT AND EXPENSES	60,500,000	60,800,000	300,000	56,440,000
22020731	BOARD MEETING EXPENSES	20,483,149	20,490,003	6,854	12,985,392
22020444	BOUNDARY COMMITTEE EXPENSES	20,000,000	5,000,000	(15,000,000)	(
22020314	CALENDER AND DIARIES	9,341,666	15,500,000	6,158,334	13,970,000
22020406	CATTLE DAM MAINTENANCE	2,955,000	3,000,000	45,000	(
22020670	CELEBRATION OF THE DAY FOR THE AFRICAN CHILD	1,000,000	1,000,000	-	3,100,000
22021070	CHILDREN DAY CELEBRATION	9,500,000	10,000,000	500,000	14,330,000
22020672	CHILDREN'S PARLIAMENT	1,000,000	1,000,000	-	(
22020455	CIVIL SERVICE CLINIC EXPENSES	278,000	5,250,000	4,972,000	(
22020605	CLEANING AND FUMIGATION SERVICES	648,859,240	650,000,000	1,140,760	626,854,883
22021033	COMMITTEE/COMMISSION SCREENING EXPENSES	182,220,300	186,132,671	3,912,371	266,211,450
22021088	COMMUNICABLE DISEASES CONTROL	2,500,000	3,000,000	500,000	(
22020214	COMMUNICATION AND ENLIGHTMENT	1,000,000	1,000,000	-	(
22020356	COMPUTER AND COMPUTER ACCESSORIES	532,100	1,010,000	477,900	633,000
22020343	COMPUTER MOUSE	=	653,000	653,000	(
22020342	COMPUTER UPS	5,072,000	5,669,900	597,900	256,500
22020675	COMPUTER/SALARY UNIT OVERHEAD EXPENSES	491,500	800,000	308,500	5,079,360
22020509	CONDUCT OF NURSING AND MIDWIFERY EDUCATION	10,000,000	10,000,000	-	.,,
22020704	CONSULTANCY SERVICES	45,315,208	48,805,080	3,489,872	7,064,258
22020454	CONTENT MANAGEMENT AND SITE MAINTENANCE	-	1,300,000	1,300,000	, , , , , ,
22020736	CONTINGENCIES	-	200,000	200,000	(
22020516	CONTINUE EDUCATION CLASSES (JSS EQUIVALENT TO WRITE BECE)	3,500,000	3,780,000	280,000	(
22020517	CONTINUE EDUCATION CLASSES (SSS EQUIVALENT TO WRITE NECO)	3,300,350	3,780,000	479,650	(
22020763	CONVOCATION EXPENSES	10,250,750	10,736,324	485,574	(
22020703	COOKING GAS/FUEL COST		2,800,000	2,800,000	-

### Financial Statements for the Year Ended 31 December 2019

#### Notes to the Financial Statements

Economic	Dosevintion	Year Ended 31 December 2019			Year Ended 31 December 2018
Code	Description	Actual	Budget	Variance	Actual
22021113	CORPERATE SOCIAL RESPONSIBILITY	-	2,450,000	2,450,000	0
22020725	COURT SUMMONS (OVER ILLEGAL STRUCTURES)	-	200,000	200,000	0
22020618	CULTURAL SHOWS, ORGANIZATION/ATTENDANCE	-	1,000,000	1,000,000	0
22020762	CYBER CAFE	-	100,000	100,000	0
22020216	DEVELOPMENT AND REVIEW OF ENVIRONMENTAL LAWS	-	1,000,000	1,000,000	60,000
22020798	DEVELOPMENT PARTNER OVERHEAD	-	3,000,000	3,000,000	0
22020806	DIESEL EXPENSES	79,959,335	80,668,000	708,665	13,170,255
22020115	DISASTER MANAGEMENT EXPENSES INCLUDING ALLOWANCES	9,000,125	10,000,000	999,875	0
22021012	DISCIPLINE COST	-	300,000	300,000	0
22021065	DONATIONS	69,000,000	70,000,000	1,000,000	5,500,000
22020310	DRAWING OFFICE AND SURVEY MATERIALS	-	5,400,000	5,400,000	0
22020654	DRAWING OFFICE EQUIPMENT (ELECT) TESTING INSTRUMENT (ELECT)	-	200,000	200,000	869,000
22020307	DRUGS AND MEDICAL SUPPLIES	40,111,488	41,327,584	1,216,097	50,468,592
22020727	ELECTION TRIBUNALS	-	1,000,000	1,000,000	0
22020429	ELECTRIC INSTALLATION & APPLIANCE, LICENCING & INSURANCE	195,200	1,000,000	804,800	0
22020204	ELECTRICITY BILL/CHARGES	325,112,375	326,322,268	1,209,893	361,426,788
22020632	EMERGENCY RELIEF (NATIONAL) DISASTER	1,500,000	3,000,000	1,500,000	65,261,000
22020730	ENLIGHTENMENT CAMPAIGNS/SCREENING EXERCISES AT SENATORIAL LEVELS	7,900,000	8,400,000		0
22020344	ENTERTAINMENT, PUBLIC RELATIONS AND HOSPITALITY	11,372,900	11,666,000	293,100	4,572,360
22021076	ENVIRONMENTAL EDUCATION AND PUBLIC AWARENESS PROGRAMME	10,750,000	11,700,000	950,000	0
22021090	EPIDEMIC UNIT RUNNING COST	-	1,000,000		0
22020108	EVACUATION OF PILGRIMS OFFICIAL LUGGAGE FROM AIRPORT TO LOKOJA	-	3,500,000	3,500,000	0
22021086	EXAMINATION EXPENSES	142,940,047	145,878,926		33,070,129
22020630	EXECUTIVE COUNCIL & SECURITY COUNCIL EXPENSES	23,823,200	24,200,000	376,800	472,644,264
22020351	EXECUTIVE COUNCIL REFRESHMENT	9,300,000	2,000,000	(7,300,000)	1,950,000
22020112	EXPENSES INCIDENTAL TO GOVERNOR'S TOUR	899,393,600	900,000,000	606,400	1,427,487,474
22020669	EXPENSES INCIDENTAL TO HER EXCELLENCY'S TOUR	-	0	-	129,557,000
22020003	EXPENSES ON FELELE HOUSING ESTATE PROJECT		3,000,000	3,000,000	125,557,000
22020330	FACILITY EQUIPMENT	_	2,212,000	2,212,000	0
22020733	FEASIBILITY STUDY FOR WATER	_	660,000	660,000	0
22020631	FEDERAL & STATE SECURITY	2,500,000	2,500,000	000,000	330,000
22020031	FESTIVAL OF INSTRUCTIONAL MATERIALS WEEK	7,250,000	7,500,000	250,000	330,000
22021003	FESTIVAL PARTICIPATION WORKSHOP	-	1,220,400	1,220,400	0
22020304	FIELD TRIP	-			0
22020789	FINANCIAL ASSISTANCE TO KOGI STATE LAW STUDENTS IN THE NIGERIAN LAW SCHOOLS	100,000,000	1,200,000		0
22020701	FINANCIAL CONSULTING	5,750,000	10,080,000	4,330,000	46,582,000
22020698	FIRE SERVICES DEPARTMENT GENERAL EXPENSES	-	500,000	500,000	0
22020309	FOOD STUFF/CATERING MATERIALS SUPPLIES	190,150	2,700,000		104,900
22020215	FORESTRY MANAGEMENT EXPENSES	9,899,163	8,500,000		50,000
22020213	FORESTRY TASKFORCE (ENFORCEMENT)	4,550,000	5,000,000	450,000	100,000
22020611	FRENCH PROGRAMME	-	7,000,000	7,000,000	0
22020807	FUEL EXPENSES	1,253,800	7,885,750	6,631,950	17,076,549
22020453	FUNDING FOR STATE MONTHLY SANITATION EXERCISE	14,316,000	15,151,904	835,904	4,099,600
22020357	FURNISHIG OF STATE BUREAU OF STATISTICS OFFICE	-	4,000,000		0
22021110	GOVERNMENT HOUSE BROADBAND CONNECTIVITTY AND ICT EXPENSES	29,500,000	30,000,000		C
22020673	GOVT. ASSISTANCE TO ORPHANAGE HOMES	47,307,000	50,000,000	2,693,000	17,111,045
22021021	GRANTS/CONTRIBUTION AND SUBVENTION	70,000,000	70,000,000		74,458,385
22020316	GRAPHIC ARTS	20,000	120,000		0
22020359	GROSS DOMESTIC PRODUCT (GDP) COMPUTATION	-	1,500,000	1,500,000	0
22020338	HEALTH CENTRE CONSUMABLE	90,000	1,000,000		0

#### Financial Statements for the Year Ended 31 December 2019

#### Notes to the Financial Statements

Economic	Description	Year I	Ended 31 December 20	019	Year Ended 31 December 2018
Code	Description .	Actual	Budget	Variance	Actua
	HEALTH EDUCATION SERVICES	840,000	600,000	(240,000)	(
22021017	HEALTH FACILITIES MAINTENANCE EXPENSES	-	1,000,000	1,000,000	576,00
22021054	HEALTH MANAGEMENT INFORMATION SYSTEM	-	1,000,000	1,000,000	
22020717	HIGH LEVEL ADVOCACY MEETINGS BY SSG'S	-	1,000,000	1,000,000	(
22020207	HIRE OF PRIVATE HOUSES	19,875,000	20,000,000	125,000	10,200,000
22021020	HIV/AIDS PROGRAMM	10,650,430	14,641,200	3,990,770	(
22021002	HONORARIUM & SITTING ALLOWANCE OTHER THAN STATE SECURITY COUNCIL	162,000,250	162,871,537	871,287	79,177,10
22020776	HOSPITAL EXPENSES	1,989,210	8,547,150	6,557,940	95,994,52
22020513	HOSTING OF ATTORNEY GENERAL CONFERENCE	-	5,000,000	5,000,000	
22020694	HOSTING OF JOINT TAX BOARD MEETING/UNIQUE TAX PAYER IDENTIFICATION NUMBER	-	5,000,000	5,000,000	1
22020729	HOSTING OF NATIONAL/STATE MEETINGS	-	200,000	200,000	590,00
22021114	HOSTING OF THE STATE WEBSITE EXPENSES	-	3,500,000	3,500,000	
22021081	HUMAN RESOURCE FOR HEALTH	-	500,000	500,000	105,00
22020739	HYDROLOGICAL INVESTIGATION	-	150,000	150,000	
22020738	I.D CARD PRODUCTION	-	6,462,000	6,462,000	1,199,00
22021116	ICT EXAM/ORAL INTERVIEW EXPENSES	-	2,000,000	2,000,000	
22020737	IJMB/GCE/WAEC/NECO (SCRATCH CARDS)	-	200,000	200,000	2,252,80
22021117	IMPLEMENTATION OF ACJ LAW 2017	-	5,000,000	5,000,000	
22020685	INDUSTRIAL PROMOTION	-	1,000,000	1,000,000	
22020766	INDUSTRIAL TRAINING/ATTACHMENT	29,469,500	33,000,000	3,530,500	590,00
22020209	INFORMATION TECHNOLOGY CONSULTING	-	4,000,000	4,000,000	
22021067	INTERNATIONAL DAY CELEBRATION FOR THE ELDERLY PERSONS	-	1,500,000	1,500,000	
22021068	INTERNATIONAL DAY CELEBRATION FOR THE FAMILY	1,000,000	1,000,000	-	
22021069	INTERNATIONAL DAY CELEBRATION FOR THE PEOPLE WITH DISABILITY	-	1,500,000	1,500,000	
22021071	INTERNATIONAL DAY CELEBRATION FOR WIDOWS	-	5,000,000	5,000,000	
22020502	INTERNATIONAL TRAINING	46,125,000	50,000,000	3,875,000	26,057,20
22020104	INTERNATIONAL TRAVEL AND TRANSPORT - OTHERS	294,467,334	295,040,000	572,666	68,099,86
22020103	INTERNATIONAL TRAVEL AND TRANSPORT - TRAINING	14,032,508	15,000,000	967,492	39,242,70
22021066	INTERNATIONAL WOMEN DAY CELEBRATIONS	22,000,000	2,000,000	(20,000,000)	· · ·
22020201	INTERNET ACCESS CHARGES	39,115,089	39,280,032	164,943	6,391,30
220212111	JAAC EXPENSES AND OTHER INCIDENTALS	58,500,750	65,000,000	6,499,250	.,,
22021037	JOINT TAX BOARD EXPENSES	-	7,400,000	7,400,000	
22020648	JUDGEMENT DEBTS SETTLEMENT	22,525,000	25,000,000	2,475,000	
22020794	KOGI COMMUNITY AND SOCIAL DEVELOPMENT AGENCY (KGCSDA) OVERHEAD	-	10,000,000	10,000,000	
22020506	KOGI STATE GRASSROOTS MOBILIZATION	60,237,080	30,000,000	(30,237,080)	300,00
22020713	KOGI STATE HIGHER INST. GAMES	11,678,308	11,700,000	21,692	,
22020759	KOGI STATE INTER RELIGIOUS COUNCIL	847,500	2,400,000	1,552,500	1,200,00
22020712	KOGI STATE YOUTH PARLIAMENT	-	1,600,000	1,600,000	_,,
22020707	KOGI UNITED/CONFLUENCE QUEENS FC MATCHES, TRANSFER, SIGN-ON AND REGIS. FEES OF KG4TB	148,526,667	150,000,000	1,473,333	43,724,00
22020681	KOPECS	400,000	1,000,000	600,000	
22020432	LANDSCAPING & CHEMICALS	44,182,059	8,612,000	(35,570,059)	3,402,10
22020643	LAW REFORM COMMISSION	8,750,000	10,000,000	1,250,000	10,000,00
22020642	LAW REPORT OF KOGI STATE	-	6,500,000	6,500,000	-,,
22020644	LAW REPORT OF NORTHERN STATES	-	2,000,000	2,000,000	
22020684	LAW REPORTS FOR J.S.C	-	500,000	500,000	
22020703	LEGAL SERVICES	70,006,000	75,122,000	5,116,000	341,570,00
22020763	LIBRARY AND LAW REPORTING	-	3,061,200	3,061,200	3-1,370,00
22020337	LIBRARY EXPENSES	_	7,832,212	7,832,212	1,751,00
22020323	LITERACY DAY CELEBRATIONS	_	80,000	80,000	1,731,00
22020741	LOCAL SPORTS PROGRAMME-GRASSROOTS SPORT DEVELOPMENT	-	5,500,000	5,500,000	

#### Financial Statements for the Year Ended 31 December 2019

#### Notes to the Financial Statements

Economic	Description	Year	Ended 31 December 2	2019	Year Ended 31 December 2018
Code	Description	Actual	Budget	Variance	Actual
22020747	LOCAL SPORTS PROGRAMMES (TALENT HAUNTS)	-	5,000,000	5,000,000	0
22020501	LOCAL TRAINING	19,930,000	20,000,000	70,000	63,024,723
22020101	LOCAL TRAVELS AND TRANSPORT - TRAINING	8,193,182	9,000,000	806,818	11,910,854
22020808	LUBRICANTS EXPENSES	-	2,400,000	2,400,000	0
22020304	MAGAZINES, JOURNALS AND PERIODICALS	2,014,046	11,668,300	9,654,254	3,017,108
22020419	MAINTENANCE OF FURNITURE AND FITTINGS IN GOVT. QUARTERS	47,545,000	50,000,000	2,455,000	20,000
22020412	MAINTENANCE & RUNNING COSTS OF NOMADIC EDUCATION PROGRAMME	-	5,000,000	5,000,000	0
22020414	MAINTENANCE AND RUNNING COSTS OF JETS PROG.	-	2,000,000	2,000,000	0
22020451	MAINTENANCE OF BROADCASTING EQUIPMENT	-	5,000,000	5,000,000	0
22020443	MAINTENANCE OF DEPUTY GOVERNOR'S LODGE	18,750,000	20,000,000	1,250,000	0
22020437	MAINTENANCE OF EDUCATION EQUIPMENT AND MATERIALS	-	500,000	500,000	0
22020420	MAINTENANCE OF ELECTRIC COOKERS IN GOVT. QUARTERS	198,000	1,000,000	802,000	0
22020427	MAINTENANCE OF GARAGE	-	312,000	312,000	0
22020423	MAINTENANCE OF HAJJ CAMP AT GWAGWALADA/ABUJA	-	1,500,000	1,500,000	0
22020408	MAINTENANCE OF HEAVY DUTY EQUIPMENT	15,000	1,500,000	1,485,000	0
22020428	MAINTENANCE OF HOSTELS	35,006,970	35,612,000	605,030	2,296,600
22020452	MAINTENANCE OF ICT EQUIPMENT	23,300,050	23,463,542	163,492	100,000
22020401	MAINTENANCE OF MOTOR VEHICLE/TRANSPORT EQUIPMENT	219,641,180	220,000,000	358,820	282,715,503
22020403	MAINTENANCE OF OFFICE BUILDING / RESIDENTIAL QTRS	181,938,968	182,896,230	957,262	27,906,368
22020405	MAINTENANCE OF OFFICE EQUIPMENT	105,960,522	109,549,897	3,589,375	36,787,940
22020402	MAINTENANCE OF OFFICE FURNITURE AND FITTINGS	101,159,610	101,387,792	228,182	50,035,508
22020435	MAINTENANCE OF OFFICE PREMISES	41,784,797	53,262,000	11,477,203	36,352,630
22020425	MAINTENANCE OF PILGRIMS AT SCREENING GROUND	-	1,000,000	1,000,000	0
22020438	MAINTENANCE OF REFUSE AND SEPTIC TANK EMPTIER	-	100,000	100,000	0
22020424	MAINTENANCE OF STREET LIGHT	38,000	750,000	712,000	48,972,353
22020436	MAINTENANCE OF TRACTORS	-	200,000	200,000	0
22020514	MASS LITERACY PROGRAMME: BASIC LITERACY (EQUIVALENT OF PRIMARY 1 - 3)	-	3,780,000	·	0
22020515	MASS LITERACY PROGRAMME: POST LITERACY (EQUIVALENT OF PRIMARY 4 - 6)	-	3,780,000	3,780,000	0
22020650	MATERIAL TESTING LABORATORY	15,000	2,300,000	2,285,000	2,111,660
22021044	MATRICULATION EXPENSES		6,500,000	6,500,000	623,715
22020699	MEDICAL EXPENSES IN SCHOOLS	_	510,000	510,000	025),15
2201009	MEDICAL EXPENSES (INTERNATIONAL)	68,845,200	69,300,000	454,800	129,153,740
22021004	MEDICAL EXPENSES (LOCAL)	198,500,000	200,000,000	1,500,000	207,168,100
22021004	MILLENIUM DEVELOPMENT GOALS (MDG) OVERHEAD	45,000,000	50,000,000	5,000,000	207,100,100
22020757	MINOR WORK (ALL MINISTRRIES)	43,000,000	6,600,000	6,600,000	106,086,750
22020055	MODERN BEE-KEEPING OPERATIONAL EXPENSES	1,175,000	4,200,000	3,025,000	2,100,000
22020737	MONITORING AND SUPERVISION OF PRIMARY HEALTH CARE ACTIVITIES	555,000	1,000,000	445,000	2,100,000
		50,050,000			488,000
22020614 22020613	MONITORING OF SCHOOL & INSPECTORATE SERVICES  MONITORING OF TERTIARY INSTITUTION (ADMISSION AND SCHOLARSHIP)	60,000,000	2,000,000	(58,000,000)	400,000
	·	60,000,000			0
22022119 22020709	MONITORING OF TRADITIONAL MEDICAL PRACTICE	19,500,000	300,000 20,000,000	300,000	40 121 000
	MONITORING OF YOUTH	19,300,000	, ,	500,000	40,131,000
22020805	MOTOR CYCLE/BICYCLE	- 04.554.047	400,000	400,000	20 544 400
22020801	MOTOR VEHICLE FUEL COST	84,661,847	86,285,375	1,623,528	36,541,199
22020337 22020339	MOTOR VEHICLE/BICYCLE ADVANCE MUSEUM RESEARCH PUBLICATION	26,000	1,000,000 45,000	974,000 45,000	0
22020339	NATIONAL & STATE YOUTH FESTIVAL	<del>-</del>	5,000,000	5,000,000	0
22021089	NATIONAL & STATE YOUTH FESTIVAL  NATIONAL COUNCIL ON EDUCATION		9,000,000	7,788,000	0
	NATIONAL COUNCIL ON EDUCATION  NATIONAL COUNCIL ON HEALTH MEETINGS	1,212,000		3,400,000	0
22021080		-	3,400,000		1,995,000
22020695	NATIONAL DAY CELEBRATION	-	0		
22021084	NATIONAL SCIENCE AND TECHNOLOGY WEEK	-	0	-	75,000

# Kogi State Government of Nigeria Financial Statements for the Year Ended 31 December 2019

#### Notes to the Financial Statements

Economic	Description	Year	Ended 31 December 2	019	Year Ended 31 December 2018
Code	Description	Actual	Budget	Variance	Actual
22020711	NATIONAL SPORTS FESTIVAL	82,227,000	50,000,000	(32,227,000)	C
22020793	NEPAD (OVERHEAD)	240,000	7,000,000	6,760,000	400,000
22021103	NEW DIRECTION ACTIVITIES EXPENSES	119,500,120	120,000,000	499,880	56,287,500
22020303	NEWSPAPERS/SUBSCRIPTIONS	30,369,216	32,348,620	1,979,404	21,991,750
22020349	NOMINAL ROLL	400,000	1,522,400	1,122,400	300,000
22021046	NON-ACCIDENT BONUS TO DRIVERS	-	1,700,000	1,700,000	(
22020749	NORTHERN GOVERNORS FORUM	-	4,000,000	4,000,000	(
22020787	NUC PROGRAMME ASSESMENT	-	6,000,000	6,000,000	(
22020362	NYSC ORIENTATION/DRUGS/MONITORING	-	500,000	500,000	(
22020779	O.V.C. CARE SERVICES	-	12,000,000	12,000,000	(
22020679	OFFICE AND GENERAL EXPENSES	1,116,530,947	1,116,990,872.00	459,925	1,207,167,150.58
22021104	OFFICE OF THE D. G. RESEARCH AND SPEECH WRITTING.	29,000,000	30,000,000	1,000,000	7,250,000
22020602	OFFICE RENT	4,834,800	6,850,000	2,015,200	2,650,000
22020301	OFFICE STATIONERY/COMPUTER CONSUMABLE	374,701,623	374,948,635	247,012	98,922,818
22020683	OFFICIAL GIFTS & PROTOCOL	-	14,350,000	14,350,000	79,838,500
22020114	OPERATION AND LOGISTICS	21,500,250	22,000,000.00	499,750.00	470,860,911.44
22021075	ORGANIZATION OF INTERNATIONAL SCIENCES OLYMPIADS	21,300,230	5,000,000	5,000,000	470,000,311.44
22020784	ORGANIZATION OF SCIENCE COMPETITION	_	5.000.000	5,000,000	
22020704			-,,		
	OTHER TRANSPORT EQUIPMENT FUEL COST	245 000 000	6,600,000	6,600,000	4.700.000
22021077	OVERSEAS TREATMENT	245,000,000	250,000,000	5,000,000	4,700,000
22021111	PARLIAMENTARY STAFF ASSOCIATION OF NIGERIA, NATIONAL AND ZONAL ANNUAL EXPENSES	17,500,150	20,000,000	2,499,850	C
22020662	PARTICIPATION IN TRADE FAIRS (BOTH ZONAL & INTERNATIONAL)	14,520,000	15,000,000	480,000	(
22021019	PART-TIME TEACHING EXPENSES	14,375,000	15,500,000	1,125,000	78,167,280
22020616	PERIODICAL VISIT TO TOURISM ATTRACTIONS	-	500,000	500,000	(
22020689	PETROLEUM PRODUCT MONITORING COMMITTEE	1,350,000	3,040,000	1,690,000	(
22020315	PHOTOGRAPHIC MATERIALS		403,091	403,091	3,570,000
22020302	PLANNING & STATISTIC BOOKS	6,739,616	7,480,000	740,384	13,683,150
22020434	PLANTATION/MILL EXPENSES	-	500,000	500,000	56,800,000
22020803	PLANTS/GENERATOR FUEL COST	99,872,050	100,000,000	127,951	52,623,903
22021042	POLICY FORMULATION (NATIONAL AND STATE COUNCIL OF WATER RESOURCES)	-	700,000	700,000	(
22021005	POSTAGES AND COURIER SERVICES	8,086,200	8,558,909	472,709	182,736
22020744	PREPARATION AND PARTICIPATION IN NATIONAL SPORTS FESTIVAL	-	2,500,000	2,500,000	(
22020752	PREROGATIVE OF MERCY	-	3,000,000	3,000,000	(
22021032	PRESENTATION OF STAFF OF OFFICE TO GRADED CHIEFS CEREMONY	8,552,500	10,000,000	1,447,500	(
22020732	PRE-VISIT AND STATE OF READINESS TO ISRAEL	-	16,000,000	16,000,000	(
22021096	PRINTING AND PUBLICATION	58,007,300	58,264,821	257,521	25,672,238
22020674	PRINTING CHARGES TREASURY FORMS PAYROLL VOUCHERS	2,763,350	10,000,000	7,236,650	1,938,350
22021064	PRINTING MATERIALS & NEWSPRINT	3,873,375	8,000,000	4,126,625	(
22020319	PRINTING OF BUDGET STATISTICS AND PLANNING DOCUMENTS	6,050,000	6,360,000	310,000	70,000
22021097	PRINTING OF COURT FORMS	-	1,000,000	1,000,000	,
22020333	PRINTING OF FILES JACKETS	19,304,200	19,502,131	197,931	1,920,862
22020350	PRINTING OF FORMS	46,052,000	47,020,465	968,465	1,520,000
22020330	PRINTING OF JUDICIAL FORMS		1,750,000	1,750,000	
22020325	PRINTING OF NON SECURITY DOCUMENT	16,734,140	16,786,125	51,985	53,064,699
22021204	PRINTING OF OFFICE DOCUMENT	-	1,900,000	1,900,000	35,554,655
22021204	PRINTING OF PUBLIC SERVICE RULES		3,000,000	3,000,000	
22021115	PRINTING OF PUBLIC SERVICE RULES  PRINTING OF RECEIPTS	270.000	6,121,000	5,751,000	(
22020334	PRINTING OF RECEIPTS  PRINTING OF SECURITY DOCUMENT	370,000	2,000,000	2,000,000	(
22020306	PRIZES AND AWARDS TO ATHLETES AND SCHOOLS		5,550,000	5,550,000	(
22020331	PRODUCTION OF STATE CALENDAR	_	4,000,000	4,000,000	(
22021203	I RODOCTION OF STATE CALLINDAR	_	7,000,000	7,000,000	,

# Financial Statements for the Year Ended 31 December 2019 Notes to the Financial Statements

Economic	Description	Year	Ended 31 December 2	Year Ended 31 December 2018	
Code	Description	Actual	Budget	Variance	Actual
22020358	PRODUCTION OF STATE STATISTICAL MASTER PLAN	-	2,500,000	2,500,000	0
22020433	PROGRAMME (RADIO/TELEVISION EXPENSES)	12,100,000	12,186,000	86,000	2,490,000
22020658	PROJECT MONITORING AND EVALUATION	11,503,000	12,310,000	807,000	698,300
22021013	PROMOTION EXPENSES	2,750,250	2,756,830	6,580	245,000
22020620	PROMOTION OF CULTURAL SHOWS	-	200,000	200,000	0
22020753	PROTOCOL DEPARTMENT GENERAL EXPENSES		4,000,000	4,000,000	C
22020324	PROVISION OF LABORATORY CHEMICALS	19,249,010	19,372,204	123,194	11,162,510
22020360	PROVISITION OF COMPUTER AND OTHER FACILITIES FOR BUDGET UNIT	1,000,000	1,000,000	=	(
22020722	PUBLIC RELATIONS	5,354,000	5,762,000	408,000	2,572,670
22020791	PUBLICATION OF KOGI STATE STATISTICAL YEAR BOOK	-	2,500,000	2,500,000	(
22021003	PUBLICITY AND ADVERTISEMENT	314,581,303	316,602,796	2,021,494	366,420,300
22020417	PURCHASE & MAINTENANCE OF WATER TESTING EQUIPMENT	114,700	1,300,000	1,185,300	30,000,000
22020449	PURCHASE OF ACCESSORIES FOR PUBLIC AND COMPUTER SYSTEMS	-	1,750,000	1,750,000	C
22020341	PURCHASE OF CHEMICAL FARM FOR EXTINGUISHING OIL FIRE/AUXILLARY	-	500,000	500,000	C
22020426	PURCHASE OF DRUGS/INOCULATION/MAINTENANCE OF MEDICAL TEAM IN ISRAEL	-	2,000,000	2,000,000	0
22020422	PURCHASE OF DRUGS/INOCULATION/MAINTENANCE OF MEDICAL TEAM IN MECCA & MEDINA	8,250,750	9,000,000	749,250	0
22020313	PURCHASE OF ELECTRICAL ADDING MACHINE FOR THE INTERNAL AUDIT UNIT	-	1,900,000	1,900,000	C
22020311	PURCHASE OF LAW BOOKS	-	1,000,000	1,000,000	C
22020361	PURCHASE OF MEDICAL EQUIPMENT	3,947,550	4,000,000	52,450	947,550
22020329	PURCHASE OF MOWER, CUTLASSES AND SHOVELS	4,500,000	4,608,000	108,000	124,500
22020353	PURCHASE OF OUTFIT FOR NEWLY APPOINTED JUDGES	9,900,000	3,000,000	(6,900,000)	(
22020609	PURCHASE OF PRODUCE SEEDS	-	51,898	51,898	C
22020336	PURCHASE OF RAIN BOOT	-	500,000	500,000	0
22020319	PURCHASE OF TEXTBOOKS AND TEACHING EQUIPMENT/MATERIALS FOR	16,021,750	16,816,000	794,250	0
22020404	SCHOOLS MAINTENANCE OF PLANTS/GENERATORS	779,382,100	780,000,000	617,900	570,609,270
22020503	RADIO LITERACY TRAINING: TRAINING MOBILIZATION AND AIR TIME	-	40,000	40,000	0.0,000,00
22020210	RECORDING MATERIALS/CDS	-	1,500,000	1,500,000	
22021011	RECRUITMENT AND APPOINTMENT COST	9,198,350	9,556,000	357,650	907,050
22021059	REDEMPTION OF PLEDGES	-	2,000,000	2,000,000	
22021001	REFRESHMENT, MEALS AND HOSPITALITY (MEETING EXPENSES)	778,873,417	779,291,125	417,708	552,440,033
22020686	REGISTRATION OF BUSINESS MONITORING COMMTTEE	-	1,600,000	1,600,000	332, 1.0,033
22020447	REHABILITATION OF SCHOOL BUILDINGS	2,250,000	2,540,000	290,000	
22020345	REPORTERS CASSETTES RECORDERS	1,350,250	1,500,000	149,750	
22021045	RESEARCH AND STUDIES	3,334,167	3,520,000	185.833	395,000
22021205	RESEARCH/SURVEY	1,750,722	2,000,000	249,278	
22020603	HIRED OF PRIVATE HOUSES	19,875,453	20,000,000	124,548	1,578,350
22020705	REVENUE/PROJECT MONITORING EXPENSES	15,640,000	16,000,000	360,000	2,373,333
22020721	ROAD OPENING		250,000	250,000	0
22020786	SALARY ADMINISTRATION	-	100,000	100,000	
22020206	SATELLITE BROADCASTING ACCESS CHARGES	14,200,000	15,000,000	800,000	77,526,000
22021082	SCHOOL ADMINISTRATION EXPENSES TO Z.I.E OFFICE	3,448,600	4,410,000	961,400	394,000
22020667	SCHOOL SOCIAL WORKS (COUNSELLING)	12,105,000	12,220,000	115,000	190,000
22021109	SCHOOLS AND LOCAL SPORTS PROGRAMMES	2,750,210	3,000,000	249,790	250,000
22020785	SCIENCE & TECHNICAL EXHIBITION FOR E.I.	6,665,000	7,000,000	335,000	
22020785	SPECIAL DUTIES EXPENSES INCLUDING FLOOD CONTROLS & EMERGENCY			·	4 205 720 020 00
22020004	MANAGEMENT SUPPORT	299,000,000	300,000,000.00	1,000,000.00	1,305,729,930.00
22020604	SECURITY OPERATIONS & LOGISTICS	6,208,750,000	6,895,000,000.00	686,250,000.00	7,422,966,565.82
22021202	SENSITIZATION EXERCISE FOR KOGI STATE FARMERS	19,150,500	19,265,091	114,591	
22020783	SESP AND SESOP		100,000	100,000	0 000
22020735	SIWES SUPPLEMENTATION	5,210,000	5,300,000	90,000	2,613,500

#### Financial Statements for the Year Ended 31 December 2019

#### Notes to the Financial Statements

۸	IO.	TF	17	•	Ove	rhea	he	Costs

Econor:		Vr	Endad 31 Dasserbar 3	Year Ended 31 December 2018	
Economic Code	Description	Year Actual	Ended 31 December 2 Budget	019 Variance	Year Ended 31 December 2018 Actual
	SKILL ACQUISITION & LEARNING MATERIALS	1,189,950	2,100,000	910,050	888,900
	SMALL AND MEDIUM SCALE ENTERPRISES	400,000	1,000,000	600,000	000,300
22020202	SOFTWARE CHARGES/LICENSE RENEWAL	50,000,000	50,850,000	850,000	94,820,250
22021201	SPECIAL ADVISERS' OFFICE EXPENSES (IMPREST)	69,900,000	70.000.000.00	100,000.00	52,294,800.00
22020676	SPECIAL CONVEYANCE & BANK CHARGES	72,550,210	73,550,000.00	999,790.00	32,234,000.00
	SPECIAL GRANTS TO BOARD OF INTERNAL REVENUE ON REVENUE				
22021207	GENERATION (OUTSIDE 10% MANDATORY COMMISSION)	1,900,000,000	2,000,000,000.00	100,000,000.00	-
22020775	SPECIAL SECURITY INTERVENTION & EQUIPMENT SUPPORT	7,911,801,870	8,000,000,000.00	88,198,130.00	4,202,177,940.48
22020680	SPECIAL STATIONERY FOR COMPUTER ACCOUNTING MACHINE PAYROLL VOUCHERS MACHINE	6,502,500	7,000,000	497,500	C
22021008	SPORTING ACTIVITIES	8,250,500	8,500,000	249,500	2,340,000
22020743	SPORTS COMPETITIONS	20,713,600	21,300,000	586,400	34,334,600
22020328	SPORTS EQUIPMENT	11,159,000	11,306,000	147,000	436,000
22020768	SPORTS GEN/NATCEGA GAMES	1,850,250	2,000,000	149,750	.55,555
22020706	SPORTS PROMOTIONS	-	500,000	500,000	
22020781	STAFF MONITORING AND EVALUATION	5,010,050	5,100,000	89,950	
	STAFF SCHOOL EXPENSES	-	500,000	500,000	
	STAFF WELFARE	8.283.000	8,800,000	517,000	14,634,000
22020646	STATE CASES	220,000,000	150,000,000	(70,000,000)	220,000,000
	STATE COUNCIL ON HEALTH MEETING	2,750,000	3,000,000	250,000	220,000,000
22021079	STATE COUNCIL ON HEALTH MILETING STATE CREATION ANNIVERSARY	118,502,500	100,000,000	(18,502,500)	
22020697	STATE EXPORT PROMOTION	116,502,500	588,689	588,689	
22021041	STATISTICAL DATA COLLECTION, ANALYSIS AND PRODUCTION	7,500,500	8,300,000	799,500	
22021041	STATISTICAL DATA COLLECTION, ANALYSIS AND PRODUCTION  STATISTICAL INVESTIGATION AND DATA COLLECTION ON UNICEF	7,300,300	8,300,000	799,300	·
22020641	ASSISTED WATER & AND SANI. PRJ. & OTHER GOVT. AGENCIES & NGOS	1,225,000	1,620,000	395,000	C
22020720	STATISTICAL INVESTIGATION/ACTIVITIES	30,200,500	30,204,000	3,500	500,000
22020610	STUDENT EXCHANGE PROGRAMME	20,505,000	20,000,000	(505,000)	9,000,000
22021018	STUDENT FEEDING EXPENSES AND TRANSPORTATION	17,320,000	18,000,000	680,000	13,078,650
22020413	STUDENT MAINTENANCE IN UNITY SCHOOLS	-	0	-	11,609,550
22021203	STUDY TOUR EXPENSES	2,755,000	3,000,000	245,000	
22021007	SUBSCRIPTION TO PROFESSIONAL BODIES	13,170,787	13,700,000	529,213	5,880,400
22020612	SUPERVISION AND MONITORING OF SCHOOL PROJECT	138,380	800,000	661,620	172,000
22020664	SUPPORT TO UNIFORMED/VOLUNTARY AGENCIES	1,925,000	2,000,000	75,000	1,477,000
22020510	TASKFORCE ON POWER EXPENSES	12,000,000	15,000,000	3,000,000	, ,,,,,,,,,,,,,,,,,,,,,,,,,,,,,,,,,,,,,
22020205	TELEPHONE CHARGES	4,431,312	5,660,000	1,228,689	11,545,640
22020758	TENDER, PUBLICITY AND ADVERTISEMENT	-	8,112,000	8,112,000	3,447,752
22020340	TOOLS AND EQUIPMENT	-	4,632,961	4,632,961	209,200
22020615	TOURISM PROMOTION	2,750,250	3,000,000	249,750	
22020782	TOWN PLANNING COMMUNITY CONSULTATIVE FORUM	-	300,000	300,000	C
22020684	TRADE MISSION	-	200.000	200,000	
22020507	TRAINING/EMPOWERMENT OF STUDENTS IN FARM CRAFT CENTRE FOR	9,800,000	10,000,000	200,000	
22020106	THE BLIND LAGOS TRANSPORTATION OF PILGRIMS TO ABUJA HAJJ CAMP AND AIRPORT	4,865,000	5,000,000	135,000	r
22020100	TRAVEL AND TRANSPORT	716,778,982	717,771,503	992,521	567,972,019
22020110	TRAVELLING ALLOWANCES	181,406,334	182,200,800	794,466	129,669,396
22020799	UNDP OVERHEAD	18,500,250	20,000,000	1,499,750	
22020638	UNDP/NSIS PROGRAMMES	240,000	250,000	10,000	(
22020647	UNICEF PROGRAMME		480,000	480,000	(
22020308	UNIFORMS AND OTHER CLOTHINGS	-	9,180,441	9,180,441	3,120,759
22020308	UP-KEEP OF DEPUTY GOVERNOR'S OFFICE	99,820,000	100,000,000.00	180,000.00	49,696,000.00
22020439			100,000,000.00		
22020439	UP-KEEP OF GOVERNMENT LODGE	99,318,170	, ,	681,830.00	191,787,175.66
22020440	UP-KEEP OF GOVERNMENT LODGE UPKEEP OF PARLIAMENT VILLAGE	49,836,218 6,252,600	50,000,000.00 7,000,000	163,781.61 747,400	94,669,400.00 7,185,000
22U2U <del>44</del> 8	OF RELE OF FARLIAIVIENT VILLAGE	0,252,000	200,000,000	690,000	487,246,000

#### Financial Statements for the Year Ended 31 December 2019

#### **Notes to the Financial Statements**

#### NOTE 17: Overhead Costs

Economic	Description	Year	Ended 31 December 2	019	Year Ended 31 December 2018	
Code	Description	Actual	Budget	Variance	Actual	
22020111	VISIT TO DISASTER AREAS FOR ON THE SPOT ASSESMENT	=	10,500,000	10,500,000	29,220,000	
22020518	VOCATIONAL SKILLS TRAINNING-PRACTICAL SKILLS FOR COMMUNITES	-	11,550,000	11,550,000	0	
22020690	VOLUMETRIC MEASURE	-	2,500,000	2,500,000	0	
22020203	WATER RATE	1,500,000	3,000,000	1,500,000	1,271,300	
22020323	WATER SUPPLY CHEMICALS	-	2,500,000	2,500,000	60,000,000	
22020740	WATER SUPPLY PRIVATE CONNECTION	=	200,000	200,000	0	
22020322	WATER SUPPLY SPARE PARTS AND OTHER EQUIPMENT	267,700	5,100,000	4,832,300	0	
22021006	WELFARE PACKAGES	444,600	450,000	5,400	2,922,000	
22021073	WOMEN EDUCATION PROGRAMME	5,000,000	5,000,000	-	0	
22020508	WOMEN ENTREPRENUER AND WOMEN IN AGRICULTURE	5,292,000	7,000,000	1,708,000	1,888,000	
22020409	WORKSHOP MAINTENANCE	183,477	2,600,000	2,416,523	1,809,100	
22020656	WORKSHOPS, SEMINARS & CONFERENCES	36,100,000	36,122,403	22,403	136,925,070	
22020212	WORLD ENVIRONMENTAL DAY (HABITAT DAY, CLIMATE CHANGE DAY) SENSITIZATION CAMPAIGNS FOR GLOBALIZATION	19,250,100	19,730,637	480,537	3,735,000	
22020796	YESSO OVERHEAD	20,105,500	21,000,000	894,500	=	
		29,826,174,501	30,854,301,032.00	1,028,126,531.02	25,045,082,830	
			•	•		

These are entity's ongoing (recurrent) operating expenses which cannot be conveniently traced to or identified with any particular cost unit. In Kogi State, Overhead items include but not limited to Office and General expenses, Travel and Transports, Refreshment, Meals and Hospitality, Maintenance of office equipment, Purchase of fuel for office generator sets e.t.c.

C! /NT	Degerintien	Year End	led 31 Decemb	er 2019	Year Ended 31 December 2018	
3/11	Description	Actual	Budget	Variance	Actua	
1	Bank Charges (Other Than Interest)	51,585,692	18,634,589	(32,951,103)	497,984,022	
2	Domestic Loan Interest / Discount	3,740,741,647	-	(3,740,741,647)	22,543,152	
3	Domestic Interest/ Discount - Treasury Bill	1,294,379,788	-	(1,294,379,788)	-	
4	Others	378,027,891	-	-	-	
Total	PUBLIC DEBT CHARGES	5,464,735,018	18,634,589	(5,068,072,538)	520,527,174	

The Kogi State Public Debt Charges include interest on unmatured debts and on other accounts, the servicing costs and cost of issuing new borrowings, the amortization of premiun and discounts on unmatured debts.

#### Financial Statements for the Year Ended 31 December 2019

#### **Notes to the Financial Statements**

### Note 19: Cash & Cash Equivalent (By Banks)

S/N	Bank Name	Amount
1	Cash in the till	9,900.00
2	Zenith Bank Plc	29,158,496,663.73
3	UBA Bank Plc	1,840,811,217.75
4	First Bank Plc	405,084,834.20
5	Union Bank Plc	123,903,452.50
6	Access Bank Plc	167,717,805.61
7	Polaris Bank Limited	401,822,500.37
8	GT Bank Plc	3,529,563.94
9	Ecobank Plc	61,689,587.64
10	Sterling Bank Plc	62,705,660.18
11	FCMB Bank Plc	166,632,722.06
12	Fidelity Bank Plc	37,781,683.54
13	Stanbic-IBTC Plc	377,335.91
14	WEMA Bank Plc	3,248,797.21
15	Unity Bank Plc	18,910,777.08
16	Heritage Bank Limited	1,046,227.29
17	Jaiz Bank Limited	253,362.12
18	Keystone Bank Limited	2,260,680.18
		32,456,282,771.31

The Cash and bank balances is made up of (i) Actual Cash and Bank accounts balances and (ii) Sinking Fund account balance. The Cash and bank balances are the cash balances in the Till/Chest and other balances in bank accounts maintained by the State Government across the various MDAs in the state as at 31st December 2019. While, the Sinking Fund account balance is made up of money set aside from the Statutory Allocation (deducted at source) through an Irrevocable Standing Payment Order (ISPO) on Bonds series 1 and 2 taken by Kogi State Government in 2014 and 2015 respectively. This money is deducted at source and set aside to offset the payment of both the Principal and Interest on the Bonds at the maturity period.

### Financial Statements for the Year Ended 31 December 2019

### **Notes to the Financial Statements**

### Note 19 a : Cash & Cash Equivalent (By MDAs)

11000	19 a : Cash & Cash Equivalent (by MDAs)	
S/N	Name of MDAs	Amount
1	Accelerated Agricultural Development Scheme	1,490,149,962.00
2	Adult & Non Formal Education	4,427.00
3	Bureau of Local Government Pension Board	3,941.15
4	Bureau of Public Private Partnership (BP3)	2,984.28
5	Bureau of Public Procurement	1,018.39
6	Christian Pilgrims Board	22,042,213.56
7	Council for Arts and culture	4,442.04
8	Customary Court	984,865.56
9	Deputy Governor`s Office	192.00
10	General Hospital	6,071.06
11	Government House Administration	9,431,075.19
12	Graphic Newspaper	71.25
13	Grater Lokoja Water Supply Scheme	19,052.21
14	Hotels &Tourism Board	169.62
15	K S P H C D A ANRIN	18,024,422.50
16	Kabba College of Agriculture (ETF)	378.15
17	Kogi Agricultural Development Project (ADP)	11,407.95
18	Kogi Agro-Allied Company	31,002,825.86
19	Kogi INN For Malaria Prevention & Control	48,424.57
20	Kogi Investment & Properties Limited	770,736.87
21	Kogi State /FGN/IFAD VCDP	87,000,000.00
22	Kogi State /Sun Technologies E-Enforcement	40,400.00
23	Kogi State Accelerated Nutrition in Nigeria	36,000,000.00
24	Kogi State Accelerated Nutrition in Nigeria	180,000,000.00
25	Kogi State Accountant General Office	1,667,666,855.42
26	Kogi State Agency for Poverty Reduction	274.00
27	Kogi State Agricultural Development Project (ADP)	17,365.06
28	Kogi State Agricultural, Land Development Board	4,493.57
29	Kogi State APP	200,026,312.00
30	Kogi State APPEALS	2,221,611,978.96
31	Kogi State BHCPF	100,000,000.00
32	Kogi State Broadcating Corporation	7,617.35
33	Kogi State Civil Service Commission	2,589.32
34	Kogi State College of Education (Special), Kabba	45,578,906.34
35	Kogi State College of Education, Ankpa	340,734,852.52
36	Kogi State College of Health Sciences & Technology, Idah	2,028,177.44
37	Kogi State College of Nursing & Midwifery, Obangede	21,807,711.91
38	Kogi State Community & Social Development Agency (KGCSDA)	217,377,864.10
39	Kogi State Council for Arts & Culture	121.80
40	Kogi State Directorate of Rural Development	52,783.95
41	Kogi State Emergency Management Agency	0.50
42	Kogi State Environmental Protection Agency	2,676.87
43	Kogi State FED. FAD. COM. ASS. MPCS LTD	85,981.50
44	Kogi State Health Drug Revolving Fund	4,667.41
45	Kogi State Health Management Board	2,582.79

### **Financial Statements for the Year Ended 31 December 2019**

### **Notes to the Financial Statements**

### Note 19 a : Cash & Cash Equivalent (By MDAs)

	19 a : Cash & Cash Equivalent (by MDAs)	_
S/N	Name of MDAs	Amount
46	Kogi State High Court	72,625.00
47	Kogi State High Court of Justice	102,991.81
48	Kogi State HIV/AIDS Control	2,246.70
49	Kogi State Hospital Management Board	544,418.16
50	Kogi State House of Assembly	767,125.00
51	Kogi State IDA	90,410.32
52	Kogi State Independent Electoral Commission	2,909.91
53	Kogi State Internal Revenue Service (KGIRS)	897,546,387.96
54	Kogi State Judicial Revenue	792,437.64
55	Kogi State Judicial Service Commission	4,911.73
56	Kogi State Ministry for Local Government & Chieftancy Affairs	16,548,694.86
57	Kogi State Ministry of Agriculture & Natural Resources	54,684,104.32
58	Kogi State Ministry of Commerce & Industry	127,293.69
59	Kogi State Ministry of Culture & Tourism	48,854.77
60	Kogi State Ministry of Education	1,360,416.63
61	Kogi State Ministry of Environment	10,478,476.46
62	Kogi State Ministry of Finance	5,745,478.46
63	Kogi State Ministry of Health	20,499,171.66
64	Kogi State Ministry of Health - Essential Drugs Revolving Fund	1,384,979.59
65	Kogi State Ministry of Information	2,761.62
66	Kogi State Ministry of Justice	107,496.37
67	Kogi State Ministry of Lands, Housing & Urban Development	1,791,872.75
68	Kogi State Ministry of Rural Development	19,009.37
69	Kogi State Ministry of Science and Technology	6,891.75
70	Kogi State Ministry of Transportation	1,048.00
71	Kogi State Ministry of Water Resources	78,967.31
72	Kogi State Ministry of Women Affairs	32,954.92
73	Kogi State Ministry of Works & Housing	29,624.26
74	Kogi State Ministry of Youth & Sport	6,075.07
75	Kogi State Minsitry of Budget & Planning	2,940.19
76	Kogi State Muslims Pilgrims Board (Hajj Commission)	37,536,792.53
77	Kogi State NEWMAP	13,616,189,492.11
78	Kogi State Pension Board	52,579,897.36
79	Kogi State Polytechnic, Lokoja	140,961,609.39
80	Kogi State Project Monitoring	2,795.09
81	Kogi State PSN	1,496,735.29
82	Kogi State RAAMP	297,700,467.50
83	Kogi State Radio & Television	12,061.23
84	Kogi State Road Maintenance Agency	81,259.86
85	Kogi State Rural Access & Mobility Project (RAMP11)	2,655,923.85
86	Kogi State Rural Water Supply & Sanitation Agency	1,899.96
87	Kogi State Sanitation Agency	110.96
88	Kogi State Savings & Loans Limited	7,663,747.29

### Financial Statements for the Year Ended 31 December 2019

### **Notes to the Financial Statements**

S/N	Name of MDAs	Amount
89	Kogi State Scholarship Board	694,113.12
90	Kogi State School Basic & Preliminary Studies	16,590.08
91	Kogi State Science Technical & Technology Education Board	173,845.53
92	Kogi State SCTU/IDA	27,427,586.32
93	Kogi State Security Trust Fund	547,913.74
94	Kogi State Social Policy Advocacy & Program	2,613.19
95	Kogi State Specialist Hospital, Lokoja	2,510,365.59
96	Kogi State Sport Council	32,688.72
97	Kogi State State Fire Agency	5,170.92
98	Kogi State Teaching Service Commission	68,141.49
99	Kogi State Transport Company	24,032.41
100	Kogi State UNDP	836.40
101	Kogi State Universal Basic Education Board (SUBEB)	1,793,327,889.98
102	Kogi State University Teaching Hospital, Anyigba	400,250.62
103	Kogi State University, Anyigba	456,193,574.05
104	Kogi State Vigilante Service Group	100,242.97
105	Kogi State Waste Managment Board	636.86
106	Kogi State Water Board	3,136.38
107	Kogi State YESSO	266,709,316.11
108	Kogi State, FADAMA	9,425.52
109	KOSACA HAF 11/INGRA	2,416.25
110	KOSEMA	2,000.56
111	Liaison Office - Abuja	132,561.37
112	Liaison Office - Kaduna	10,113.20
113	Liaison Office - Lagos	16,394.81
114	Local Government Service Commission	49,984.32
115	Nigeria-Korea Friendship Institude, Lokoja	50,644.97
116	Office of Head of Service	4,550,615.87
117	Office of Secretary to the State Government	5,720,448.53
118	Office of the Auditor General for Local Government	515,135.51
119	Office of the State Auditor General	71,981.07
120	Primary Healthcare Agency	164,336.50
121	Rural Water & Sanitation Agency	3,108.00
122	Sinking Fund for Repayment of capital Market Bond	8,033,864,038.80
123	State Library Board	32.35
124	Sustainable Development Goals	47,410.69
125	Town planning and Development Board	240,318.22
126	Zonal Hospital, Ankpa/CIHP Bridges Plus	263,597.57
		32,456,282,771.31

The bank balances with the State MDAs as the reporting date is as in the table above

60

			Financi	al Statements fo	Government of		or 2010			
			rmanci		he Financial Sta		A 2017			
N.T	4 40 D			Notes to t	ne financiai Sta	tements				
No	te 20: Prepayn	nent		1					, ,	
S/N	Payee	Contract Details	Value of New & Existing Contract	Revaluation within the year	Sub Total Value	% of work done	Value of work done	Amount Due	Actual Payment	Prepaymen
1	Messrs Levant Construction Company Ltd	Being contract for the construction of Ogaminana/Ebogogo to Total Junction with Spur to Eika/Itakpe Road.	1,926,870,795.19	1,892,613,230.92	3,819,484,026.11	48.67	1,858,903,913.67	1,858,903,913.67	1,892,977,230.92	34,073,317.25
2	A.G Vision	Construction of Agassa/Upogoro Road with Spur to Auchi Bypass, Okene	3,579,015,531.33	•	3,579,015,531.33	82.75	2,961,732,613.94	2,961,732,613.94	3,073,704,659.37	111,972,045.43
			Tot	al				4,820,636,527.61	4,966,681,890.29	146,045,362.68

Not	e 21 : Long Term Loan		
S/N	Description	Year Ended 31 December 2019	Year Ended 31 December 2018
1	Loan to SME	2,000,000,000.00	2,000,000,000.00
	Total Long Term Loans	2,000,000,000.00	2,000,000,000.00
This	represent loan obtained by the	e State Government from CBN under	Micro SME Development Fund.

#### Kogi State Government of Nigeria Financial Statements for the Year Ended 31 December 2019 Notes to the Financial Statements Note 22: Investments Book Value as at 31 Unit of Market Price Per Unit as Market Value as at 31 Impairment (Loss) Details of Investment December 2019 Stock at 31 December 2019 December 2019 on Investment Foreign Investments Kogi State Investment (Nigeria Soverign 700,884,474.45 0.00 700,884,474.45 700,884,474.45 Investment Authority) Total Foreign Investments 700,884,474.45 700,884,474.45 700,884,474.45 Domestic Investments 2 First Bank of Nigeria Plc3 Africa Prudential Registrars Plc 3,880.80 344,034.95 504 7.7 (340,154)289.75 7,896 4.6 36,321.60 36,032 15,680.00 6,272.00 (9,408) UNIC Insurance Nigeria Plc 31,360 0.2 27,627,494.40 92,000.00 (27,535,494) Unity Bank Plc 115,000 0.8 6 Dunlop Nigeria Plc 19,108.50 38,217 0.2 7,643.40 (11,465) 18,154.63 5.95 7 Custodian & Allied Plc 4,666 27,762,70 9,608 8 Ecobank Nigeria Plc 488,300.00 5,336.00 (482,964)667 9 Union Bank of Nigeria Plc 230,939.50 707 6.35 4,489.45 (226,450)10 WAPIC Insurance Plc 2,096.00 4,192 0.35 1,467.20 (629) (9,500,692) 11 MRS Oil Nigeria Plc 5,909 15.3 90,407.70 9,591,099.40 (38,061,616) **Total Domestic Investments** 38,337,197.13 275,580.85

Investment in Stock represents the Total Value of Stocks Kogi State Government has in Shares, Bonds and Stocks in both Foreign and Domestic Stock Exchange Markets as at 31 December 2019

739,221,671.58

Total Foreign & Domestic Investments

701,160,055.30

(38,061,616)

#### Financial Statements for the Year Ended 31 December 2019

#### Notes to the Financial Statements

### Note 23: Schedule of Property, Plant & Equipment (PPE)

Description	Furnitures & Fittings	Office Equipment	Plants & Machinery	Infrastructures	Transportation Equipment	Confluence Rice Mill	Land & Buildings	Tota
COST/REVALUATION	=N=	=N=	=N=	=N=	=N=	=N=	=N=	=N=
Balance b/forward 01 January 2019	163,003,452.00	414,053,954.00	3,982,044,196.85	47,519,954,548.00	6,169,705,146.25	-	16,740,789,128.80	74,989,550,426
Additions During the year	-	1,356,062,826.00	5,584,536,091.00	16,893,296,095.59	1,329,569,068.19	-	3,426,300,874.31	28,589,764,955
Recognision of Legacy PPE	-	-	-	-	-	-	-	712,586,188,578
PPE under Test Running	-	-	-	-	-	4,463,399,992.50	-	4,463,399,993
Disposal During the year	-	-	-	-	-	-	-	-
Balance c/forward 31 December 2019	163,003,452.00	1,770,116,780.00	9,566,580,287.85	64,413,250,643.59	7,499,274,214.44	4,463,399,992.50	20,167,090,003.11	820,628,903,951
ACCUMULATED DEPRECIATION								
DEPRECIATION RATE	20%	25%	10%	1%	20%	0%	2%	
Balance b/forward 01 January 2019	66,212,008.59	275,961,634.83	11,318,197.60	933,028,278.79	1,814,728,348.45		156,947,561.58	3,258,196,030
Additions During the year	32,600,690.40	442,529,195.00	1,003,376,791.00	833,299,326.45	1,499,854,843.64	-	403,341,800.49	4,215,002,647
Disposal During the year	-	-	-	-	-		-	-
Prior Year Adjustment	-	-	-	-	-	-	-	1,348,865,984
Total Charge for the Year	32,600,690.40	442,529,195.00	1,003,376,791.00	833,299,326.45	1,499,854,843.64	-	403,341,800.49	5,563,868,631
Balance c/forward 31 December 2019	98,812,698.99	718,490,829.83	1,014,694,988.60	1,766,327,605.24	3,314,583,192.09		560,289,362.07	8,822,064,661
ACCUMULATED IMPAIRMENT								
Balance b/forward 01 January 2019	-	-	-	-	-	-	-	-
Additions During the year	-	-	-	-	-	-	-	-
Disposal During the year	-	-	-	-	-	-	-	-
Balance c/forward 31 December 2019	-	-	-	-	-	-	-	-
NET BOOK VALUE						-		
Balance as at 31 December 2019	64,190,753.01	1,051,625,950.17	8,551,885,299.25	62,646,923,038.35	4,184,691,022.35	4,463,399,992.50	19,606,800,641.04	811,806,839,290
Balance as at 01 January 2019	96,791,443.41	138,092,319.17	3,970,725,998.75	46,586,926,269.09	4,354,976,798.80		16,583,841,567.22	71,731,354,396

### **Financial Statements for the Year Ended 31 December 2019**

### **Notes to the Financial Statements**

### Note 23 a : Summary of Legacy PPE

S/N	Decription	Amount
1	BUILDING	29,521,960,553
2	FITTINGS	263,348,746
3	FURNITURES	1,082,269,348
4	HERITAGE ASSETS	1,615,700,000
5	LABORATORY EQUIPMENTS	268,903,950
6	LAND	620,750,000
7	MOROR CYCLES	120,300,800
8	MOTOR VEHICLES	3,628,768,309
9	OFFICE EQUIPMENTS	599,393,583
10	PLANT & MACHINERY	6,121,422,080
11	ROAD/INFRASTRUCTURE	75,031,341,289
12	BIOLOGICAL ASSETS	593,712,029,920
Total	Legacy PPE adopted in the Schedule of PPE	712,586,188,578

The summary of the legacy PPE were verified in December 2019 and adopted, however depreciation will commence effective from January 2020

Note: 24 : Intangible Assets						
S/N	Description	Year Ended 31 December 2019	Year Ended 31 December 2018			
1	Research & Development	0.00	1,250,152,712			
Tota	al Intangible Assets	0.00	1,250,152,712			
	-		<u> </u>			

### **Financial Statements for the Year Ended 31 December 2019**

#### **Notes to the Financial Statements**

#### Note 25 : Short Term Loans & Debts

S/N	Description	Year Ended 31 December 2019	Year Ended 31 December 2018
1	Short Term Borrowings	-	3,637,267,022
2	Contract Financing	5,619,586,220	-
3	Term Loan	8,619,352,395	-
Tot	tal LOANS AND DEBTS (SHORT-TERM)	14,238,938,615	3,637,267,022

Short-Term Loans, are loan scheduled to be repaid in less than a year to finance temporary working capital needs. However, the contract financing loan and term loan as in above are loans with maturity extending beyond the reporting date

Not	Note 26 : Unremitted Deductions				
S/N	Description	Year Ended 31 December 2019	Year Ended 31 December 2018		
1	Withholding Tax	-	284,840,841		
2	Value Added Tax	-	200,622,184		
3	1% Security Trust Funds (State)	-	111,809,360		
4	Education Levy (State)	-	56,323,587		
5	2% State Development Fund	-	81,037,201		
6	Paye	-	23,211,463		
Tot	al Unremitted Deductions	-	757,844,636		

No	te 27 : Payables		
S/N	Description	Year Ended 31 December 2019	Year Ended 31 December 2018
1	Goods & Services	111,680,614	28,934,435,963.24
2	Personnel Emoluments	131,874,099	16,340,838,225.51
3	Gratuity Arrears	366,407,139	-
4	Pension Arrears	226,067,421	12,216,707,890.00
Tota	l Payables	836,029,274	57,491,982,079

Payables are amounts due to other parties (either individuals or entities) arising from claims to cash or other assets as at due date and are recorded as liabilities in the Financial Statements. The items included in Payables as at 31st December 2019 are Contractual obligations, Pension and Gratuity arrears, Staff Salary arrears and Other obligations.

Č		<u> </u>				
Notes to the Financial Statements						
Note 28 : Long Term Borrowing						
Description	Year Ended 31 December 2019	Year Ended 31 December 201				
Capital Market BondS & Other Long Term Borrowing (Note 28 a)	66,339,170,630	42,803,911,67				
Multi lateral Loan (Note 28 b)	8,642,924,552	8,984,275,82				
Long Term Borrowings	74,982,095,182	51,788,187,502				
Long Term Borrowings	74,782,073,182	31,766,16				
	Financial Statements for the Ye  Notes to the Finan  e 28: Long Term Borrowing  Description  Capital Market BondS & Other Long Term Borrowing (Note 28 a)	Pescription  Capital Market BondS & Other Long Term Borrowing (Note 28 a)  Multi lateral Loan (Note 28 b)  Year Ended 31 December 2019  66,339,170,630  8,642,924,552				

Note 28 a : State Bond & Other Long Term Borrowing					
Description	Year Ended 31 December 2019			Year Ended 31 December 2018	
Description	Gross Loan	LGA	Net for State	Tear Ended 31 December 2018	
CBN Budget Support Facility	17,530,179,397	-	17,530,179,397	10,637,262,390	
Salary Bail Out	38,689,004,860	9,524,847,733	29,164,157,127	9,516,969,921	
Recurrent Infrastructure Loan	9,243,555,407	-	9,243,555,407	9,516,969,921	
FGN Bond	769,129,547	-	769,129,547	783,034,814	
Capital Market Bond (Serial 1 & 2)	6,188,939,505	-	6,188,939,505	7,371,453,993	
Commerial Bank Loans	706,890,365	-	706,890,365	3,430,593,724	
Micro SME Development Fund	1,285,714,286	-	1,285,714,286	1,547,619,048	
Commercial Agricultural Credit Scheme (CACS) - Agri	1,450,604,998	-	1,450,604,998	-	
miegrated Services Africa Limited	<u> </u>				
Total	75,864,018,363	9,524,847,733	66,339,170,630	42,803,903,809	
	Salary Bail Out  Recurrent Infrastructure Loan  FGN Bond  Capital Market Bond (Serial 1 & 2)  Commerial Bank Loans  Micro SME Development Fund  Commercial Agricultural Credit Scheme (CACS) - Agri  Integrated Services Africa Limited	Description         Gross Loan           CBN Budget Support Facility         17,530,179,397           Salary Bail Out         38,689,004,860           Recurrent Infrastructure Loan         9,243,555,407           FGN Bond         769,129,547           Capital Market Bond (Serial 1 & 2)         6,188,939,505           Commercial Bank Loans         706,890,365           Micro SME Development Fund         1,285,714,286           Commercial Agricultural Credit Scheme (CACS) - Agri         1,450,604,998           Integrated Services Africa Limited         1,450,604,998	Description         Gross Loan         LGA           CBN Budget Support Facility         17,530,179,397         -           Salary Bail Out         38,689,004,860         9,524,847,733           Recurrent Infrastructure Loan         9,243,555,407         -           FGN Bond         769,129,547         -           Capital Market Bond (Serial 1 & 2)         6,188,939,505         -           Commercial Bank Loans         706,890,365         -           Micro SME Development Fund         1,285,714,286         -           Commercial Agricultural Credit Scheme (CACS) - Agri         1,450,604,998         -           Integrated Services Africa Limited         1,450,604,998         -	Description         Gross Loan         LGA         Net for State           CBN Budget Support Facility         17,530,179,397         - 17,530,179,397           Salary Bail Out         38,689,004,860         9,524,847,733         29,164,157,127           Recurrent Infrastructure Loan         9,243,555,407         - 9,243,555,407           FGN Bond         769,129,547         - 769,129,547           Capital Market Bond (Serial 1 & 2)         6,188,939,505         - 6,188,939,505           Commercial Bank Loans         706,890,365         - 706,890,365           Micro SME Development Fund         1,285,714,286         - 1,285,714,286           Commercial Agricultural Credit Scheme (CACS) - Agri Integrated Services Africa Limited         1,450,604,998         - 1,450,604,998	

The balance of Salary Bail Out represent the State Government portion of the Gross Loan obtained by both the State Government and the 21 Local Government Areas of the State. The State Government repayment is being deducted from the FAAC allocation, while deduction from the 21 LGAs is also being deducted at source by the FAAC.

Note	28 b : Multilateral Loans					
S/N	Details of the Multi Lateral Loand	Balance b/f 01 January 2019	Total Principal Payment for 2019	Closing Balance as at 31 December 2019 (US Dollars)		Closing Balance as at 31 December 2019 (Naira)
1	KOGI STATE- KWARA HEALTH PROJECT ADF(33.41%) FRF(UER)	505.03	19.95	485.08	359.00	174,144
2	KOGI STATE- KWARA HEALTH PROJECT ADF(33.41%) USD	2,822,665.37	127,530.29	2,695,135.08	359.00	967,553,494
3	KOGI STATE- KWARA HEALTH PROJECT ADF(33.41%) DEM(UER)	617,630.31	24,391.83	593,238.48	359.00	212,972,614
4	KOGI STATE- KWARA HEALTH PROJECT ADF(33.41%) UER	1,388.30	7,331.25	•	359.00	-
5	KOGI STATE-COMMUNITY BASED POVERTY REDUCTION - IDA	5,102,292.10	310,787.56	4,791,504.54	359.00	1,720,150,130
6	KOGI STATE-HEALTH SYSTEM DEVELOPMENT - IDA	5,200,235.90	210,606.70	4,989,629.20	359.00	1,791,276,883
7	KOGI STATE-HIV/AIDS PROGRAMME - IDA	1,776,001.00	39,824.25	1,736,176.75	359.00	623,287,453
8	KOGI STATE COMMUNITY SOCIAL DEV. PROJECT	3,428,062.83	47,942.00	3,380,120.83	359.00	1,213,463,378
9	KOGI STATE - THIRD NATIONAL FADAMA DEV. PROJECT	3,349,946.90	70,985.62	3,278,961.28	359.00	1,177,147,100
10	KOGI STATE 2ND HEALTH SYSTEM ADDITIONAL FINANCING	2,658,384.02	49,831.70	2,608,552.32	359.00	936,470,283
Total	(US Dollars)	24,957,111.76	889,251.15	24,073,803.56		8,642,495,478
Excha	ange Gain/(Loss)					429,074
Multi	lateral Loan Amount (Naira)					8,642,924,552

Multilateral loans is the debt owed by developing countries to the World Bank and International Monetary Fund (IMF), known as the Bretton Woods Institutions (BWIs). In the last decade these institutions have become the major creditors of the developing world.

### Financial Statements for the Year Ended 31 December 2019

## **Notes to the Financial Statements**

### Note 29 : Reserves

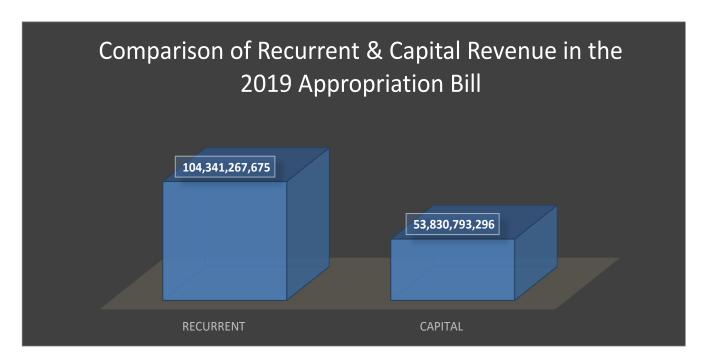
S/N	Description	Amount	Amount
1	Opening Balance as at 01 January 2019		(21,456,635,562)
	IPSA Adjustments		
2	Recognition of Legacy PPE	712,586,188,578	
3	Prior years Adjustments	85,159,694,340	
	Total IPSA Adjustments		797,745,882,918

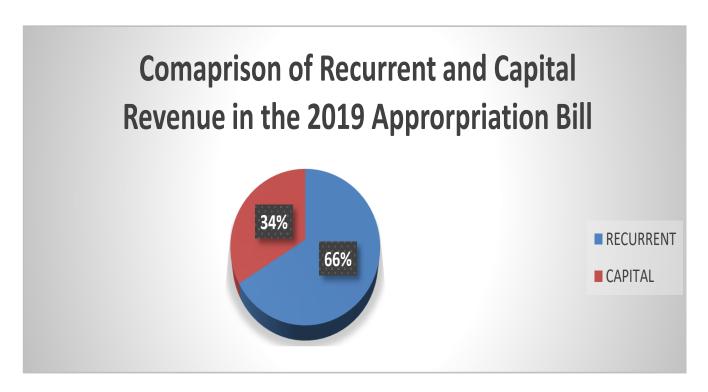
Closing Balance as at 31 December 2019 776,289,247,356

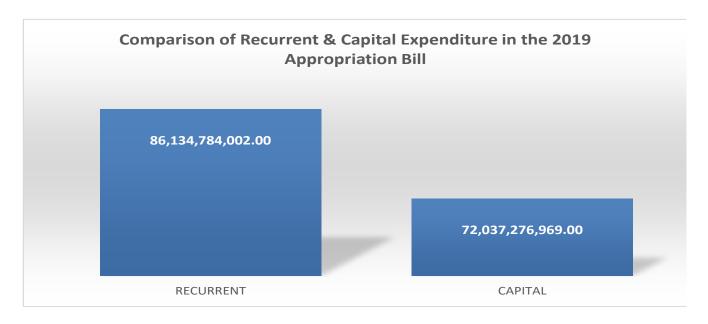
In accordance with the provision of Section 121 of 1999 Constitution of the Federal Republic of Nigeria, as amended, the State Governor, His Excellency, Alhaji Yahaya Bello presented the 2019 Budget of Consolidation (Appropriation Bill) to the State House of Assembly on 18 December 2018. The Bill was passed into Appropriation Act by the House of Assembly on 31 January 2019 and assented to by His Excellency, Alhaji Yahaya Bello, the Executive Governor of Kogi State on 21 February 2019. The Appropriation Act consists of Recurrent Revenue of ₹104,341,267,675 and Capital Receipt of ₹53,830,793,296. Also, a Recurrent Expenditure of ₹86,134,784,002 and Capital Expenditure of ₹72,037,276,969.

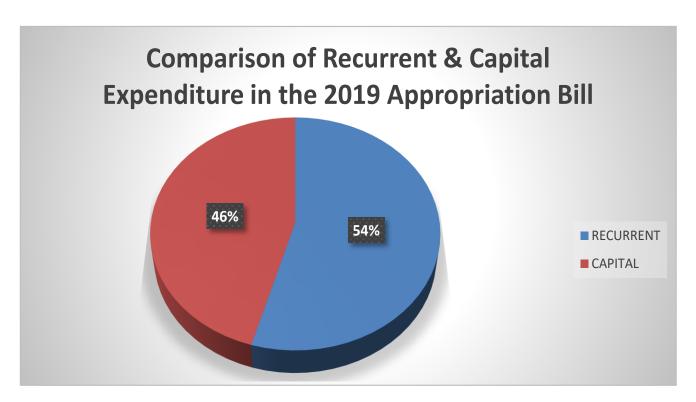
In line with IPSAS 24, below is the presentation of Budget Information in Financial Statements.

FINANCIAL YEAR 2019 BUDGET (RECURRENT REVENUE & CAPITAL EXPENDITURE AND CAPITAL RECEIPT & CAPITAL EXPENDITURE)						
DESCRIPTION	REVENUE	%	EXPENDITURE	%		
RECURRENT	104,341,267,675	66	86,134,784,002	54		
CAPITAL	53,830,793,296	34	72,037,276,969	46		
Total	158,172,060,971	100%	158,172,060,971	100%		

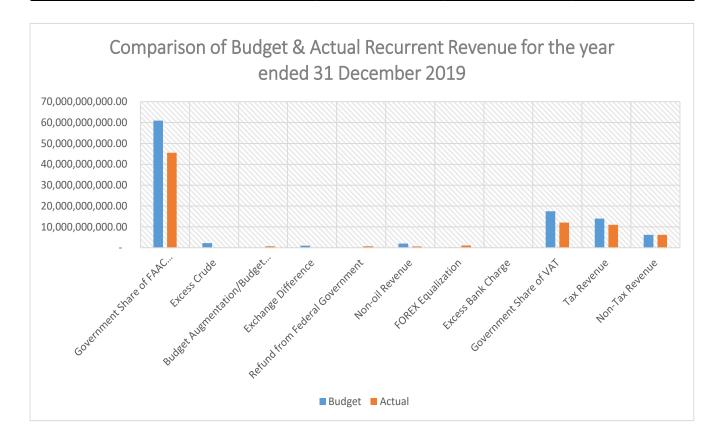




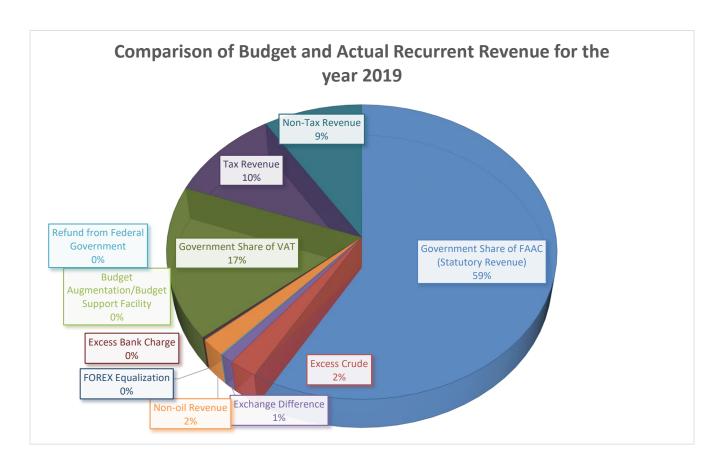




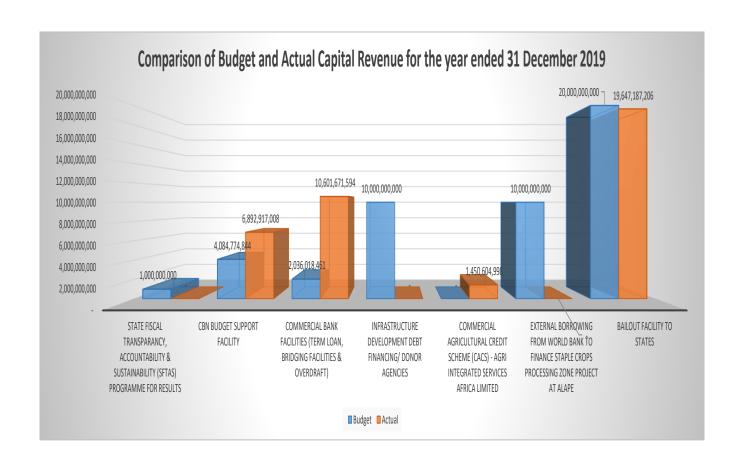
Description	Budget	Actual	Variance
Government Share of FAAC (Statutory Revenue)	60,972,262,719.00	45,509,546,427.00	(15,462,716,292.00
Excess Crude	2,243,973,366.00	-	(2,243,973,366.00
Budget Augmentation/Budget Support Facility	-	700,000,000.00	700,000,000.00
Exchange Difference	1,000,000,000.00	76,055,942.77	(923,944,057.23
Refund from Federal Government	130,893,199.00	667,754,048.06	536,860,849.06
Non-oil Revenue	2,000,000,000.00	624,913,392.06	(1,375,086,607.94
FOREX Equalization	200,698,829.00	1,099,505,953.85	898,807,124.85
Excess Bank Charge	120,698,820.00	63,259,111.63	(57,439,708.37
Government Share of VAT	17,500,000,000.00	12,086,864,902.36	(5,413,135,097.64
Tax Revenue	13,984,066,134.00	10,993,913,197.57	(2,990,152,936.43
Non-Tax Revenue	6,188,674,599.00	6,205,293,206.56	16,618,607.56
	104,341,267,666.00	78,027,106,181.86	(26,314,161,484.14



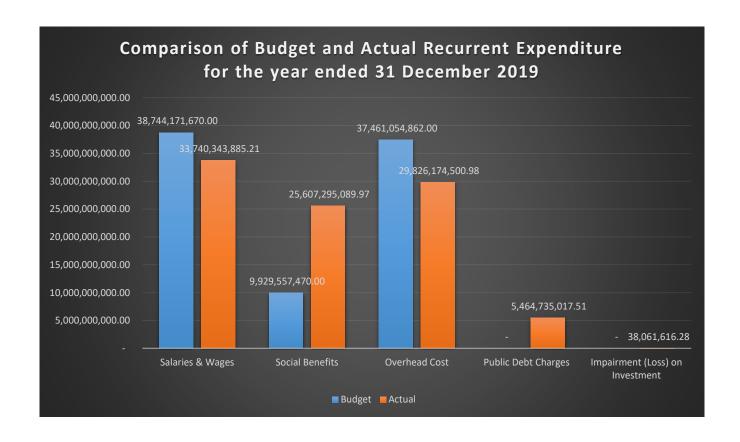
71



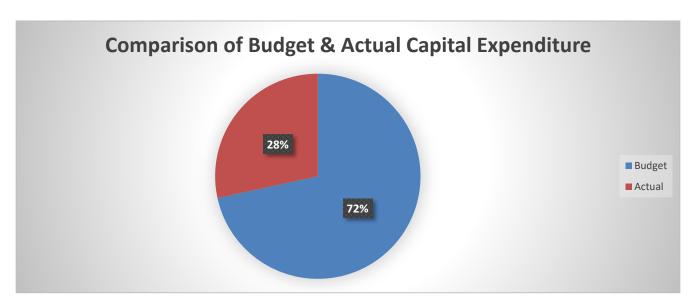
Description	Budget	Actual	Variance
Special Grants /Donations to State Government	6,710,000,000	2,977,389,612	(3,732,610,388)
State Fiscal Transparancy, Accountability & Sustainability (SFTAS) Programme for results	1,000,000,000	-	(1,000,000,000)
CBN Budget Support Facility	4,084,774,844	6,892,917,008	2,808,142,164
Commercial Bank Facilities (Term Loan, Bridging Facilities & Overdraft)	2,036,018,461	10,601,671,594	8,565,653,133
Infrastructure Development Debt Financing/ Donor Agencies	10,000,000,000	-	(10,000,000,000)
Commercial Agricultural Credit Scheme (CACS) - Agri Integrated Services Africa Limited	-	1,450,604,998	1,450,604,998
External Borrowing From World Bank to finance Staple Crops Processing Zone Project at	10,000,000,000	-	(10,000,000,000)
Bailout Facility to States	20,000,000,000	19,647,187,206	(352,812,794)
Total	53,830,793,305	41,569,770,417	(12,261,022,888

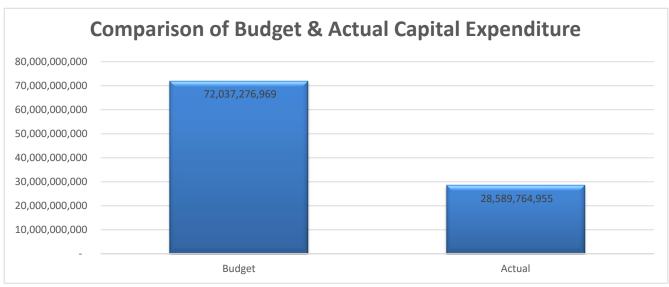


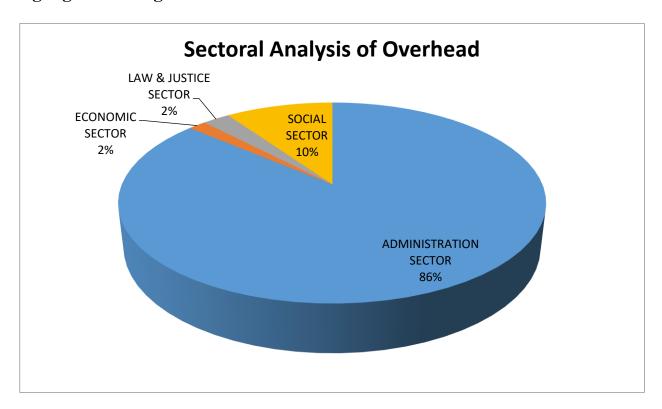
Description	Budget	Actual	Variance
Salaries & Wages	38,744,171,670.00	33,740,343,885.21	5,003,827,784.79
Social Benefits	9,929,557,470.00	25,607,295,089.97	(15,677,737,619.97)
Overhead Cost	37,461,054,862.00	29,826,174,500.98	7,634,880,361.02
Public Debt Charges	-	5,464,735,017.51	(5,464,735,017.51)
Impairment (Loss) on Investment	-	38,061,616.28	(38,061,616.28)
	_		
	86,134,784,002.00	94,676,610,109.95	(8,541,826,107.95)

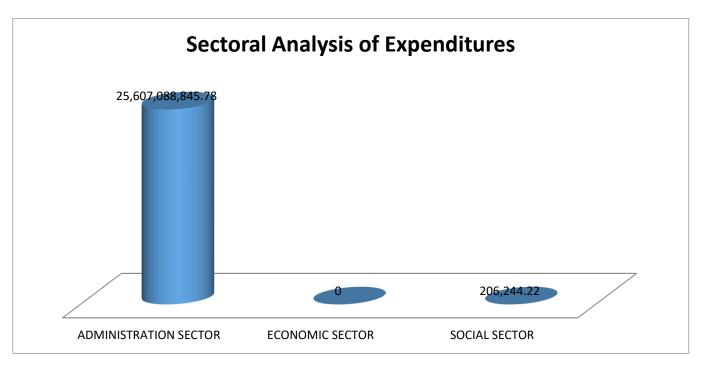


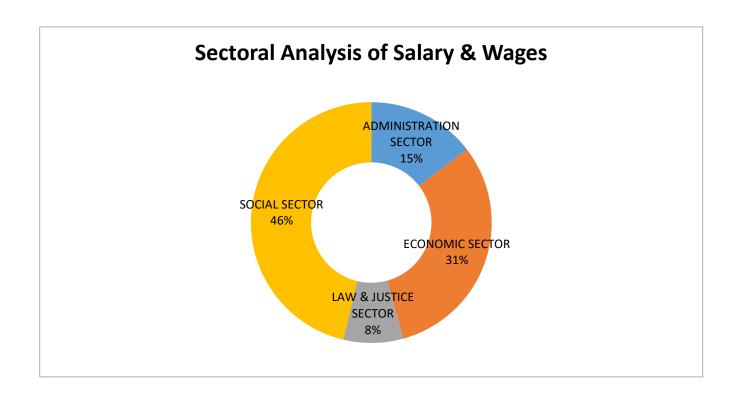
Comparison of Budget & Actual Capital Expenditure					
Description	Budget	Actual	Variance		
Property, Plant & Equipment (PPE)	72,037,276,969	28,589,764,955	43,447,512,014		
rioperty, Flant & Equipment (FFL)	72,037,270,909	28,389,704,933	43,447,312,0		

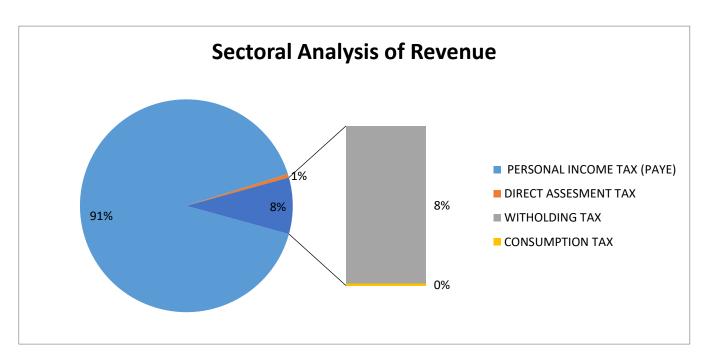












#### Financial Statements for the Year Ended 31 December 2019

### Four Years Financial Summary of Revenue & Expenditure

REVENUE:	Year Ended 31 December 2019	Year Ended 31 December 2018	Year Ended 31 December 2017	Year Ended 31 December 2016
Government Share of FAAC	48,741,034,875.38	63,022,947,448.91	49,407,529,589.49	43,383,922,064.00
Government Share of VAT	12,086,864,902.36	11,259,138,717.52	10,014,002,427.19	7,694,488,524.00
Tax Revenue	10,993,913,198.00	6,942,732,056.05	7,620,174,578.61	6,496,025,470.00
Non-Tax Revenue	6,205,293,207.00	4,520,456,753.70	2,873,007,158.24	3,715,571,383.0
Aids and Grants	2,977,389,612.00	36,691,241.93	100,000,000.00	-
Interest Earned	-	143,952,448.45	-	1,522,637.0
Gains on Investments	-	-	48,425.13	-
Total Revenue	81,004,495,794.74	85,925,918,666.56	70,014,762,178.66	61,291,530,078.0
EXPENDITURE:				
Salary and Wages	33,740,343,885	25,037,072,557	22,175,646,412	28,764,465,67
Social Benefits	25,607,295,090	5,436,782,295	5,522,350,363	10,851,969,02
Overhead Cost	29,826,174,501	25,045,082,830	27,320,684,786	20,393,402,77
Depreciation Charges	5,563,868,631	1,711,364,363	1,546,831,667	3,066,453,90
Public Debt Charges	5,464,735,018	520,527,174	3,997,662,999	2,692,748,90
Acquision of Property, Plant & Equipment (PPE)	28,589,764,955	16,169,140,400	19,888,119,811	15,828,823,27
Impairment (Loss) on Investment	38,061,616			-
Total Expenditure	128,830,243,697.04	73,919,969,619.58	80,451,296,037.21	81,597,863,562.00
Cash and Bank Balance	32,456,282,771.00	16,497,916,895.51	13,673,278,652.07	20,398,489,309.00

Kogi State Government transited from Cash basis of accounting to IPSAS Accrual basis of accounting with effect from 01 January 2016 in line with Federal Government directive to the three Tiers of Government. Therefore, for ease of comparison, this Trend Analysis is limited to four (4) years starting from year ended 31 December 2016 when the State transited to accrual basis of accounting.